DUBAI HILLS ESTATE

FLOOR PLANS

EMAAR

DUBAI HILLS ESTATE

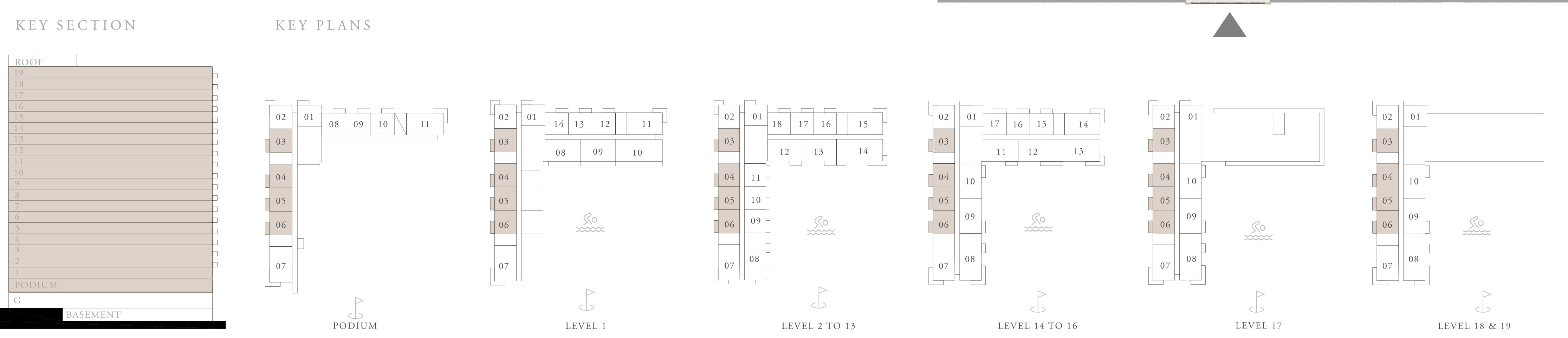
## BUILDING A 1 BEDROOM TYPE 1A

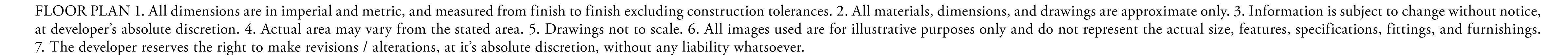
#### UNITS

AP03, AP04, AP05, AP06, A103, A104, A105, A106, A203, A204, A205, A206, A303, A304, A305, A306, A403, A404, A405, A406, A503, A504, A505, A506, A603, A604, A605, A606, A703, A704, A705, A706, A803, A804, A805, A806, A903, A904, A905, A906, A1003, A1004, A1005, A1006, A1103, A1104, A1105, A1106, A1203, A1204, A1205, A1206, A1303, A1304, A1305, A1306, A1403, A1404, A1405, A1406, A1503, A1504, A1505, A1506, A1603, A1604, A1605, A1606, A1703, A1704, A1705, A1706, A1803, A1804, A1805, A1806, A1903, A1904, A1905, A1906

SUITE AREA	672.96 TO 677.05 SQ.FT.	62.52 TO 62.90 SQ.M.
BALCONY AREA	71.36 SQ.FT.	6.63 SQ.M.
TOTAL AREA	744.32 TO 748.41 SQ.FT.	69.15 TO 69.53 SQ.M.









#### RESIDENCE

#### DUBAI HILLS ESTATE

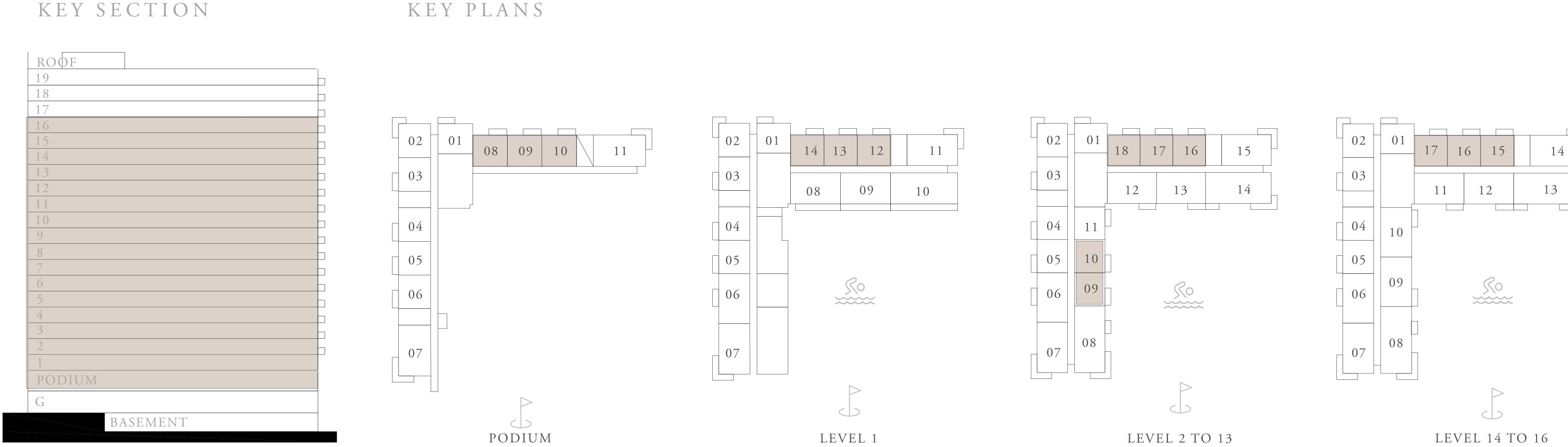
## BUILDING A 1 BEDROOM TYPE 1B

#### UNITS

AP08, AP09, AP10, A112, A113, A114, A209, A210, A216, A217, A218, A309, A310, A316, A317, A318, A409, A410, A416, A417, A418, A509, A510, A516, A517, A518, A609, A610, A616, A617, A618, A709, A710, A716, A717, A718, A809, A810, A816, A817, A818, A909, A910, A916, A917, A918, A1009, A1010, A1016, A1017, A1018, A1109, A1110, A1116, A1117, A1118, A1209, A1210, A1216, A1217, A1218, A1309, A1310, A1316, A1317, A1318, A1415, A1416, A1417, A1515, A1516, A1517, A1615, A1616, A1617

SUITE AREA	671.78 TO 677.05 SQ.FT.	62.41 TO 62.90 SQ.M.
BALCONY AREA	70.93 SQ.FT.	6.59 SQ.M.
TOTAL AREA	742.71 TO 747.98 SQ.FT.	69.00 TO 69.49 SQ.M.







DUBAI HILLS ESTATE

## BUILDING A 1 BEDROOM TYPE 2

U	N	I	T	S
	T 1		_	

A211, A311, A411, A511, A611, A711, A811, A911, A1011, A11111, A1211, A1311

SUITE AREA	664.78 SQ.FT.	61.76 SQ.M.
BALCONY AREA	68.35 SQ.FT.	6.35 SQ.M.
TOTAL AREA	733.13 SQ.FT.	68.11 SQ.M.

# ROOF 19 18 17 16 15 14 10 9 8 7 6 5 4 3 2 1 PODIUM G BASEMENT KEY PLANS KEY PLANS KEY PLANS KEY PLANS KEY PLANS KEY PLANS LEVEL 2 TO 13





RESIDENCE

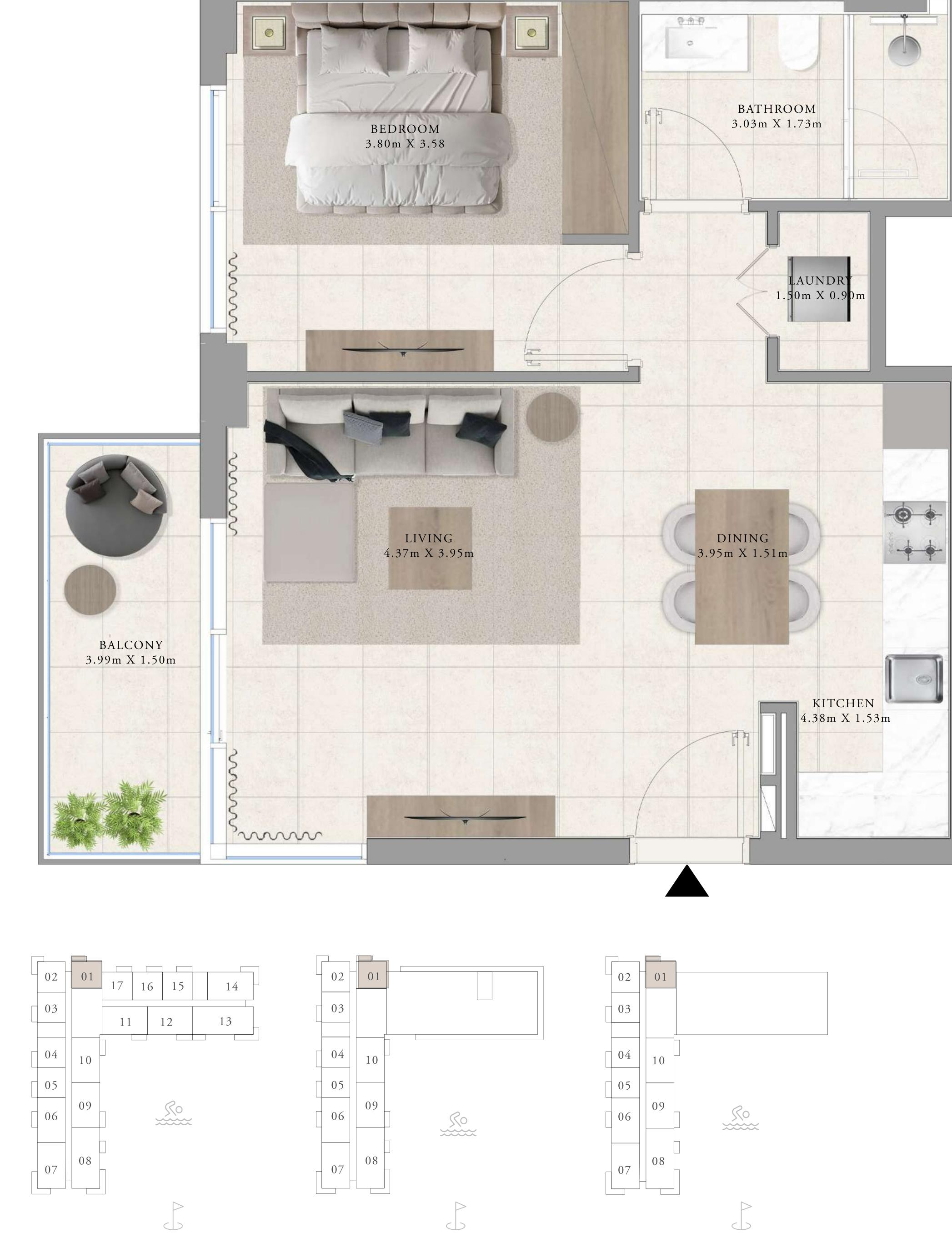
DUBAI HILLS ESTATE


#### BUILDING A 1 BEDROOM TYPE 3

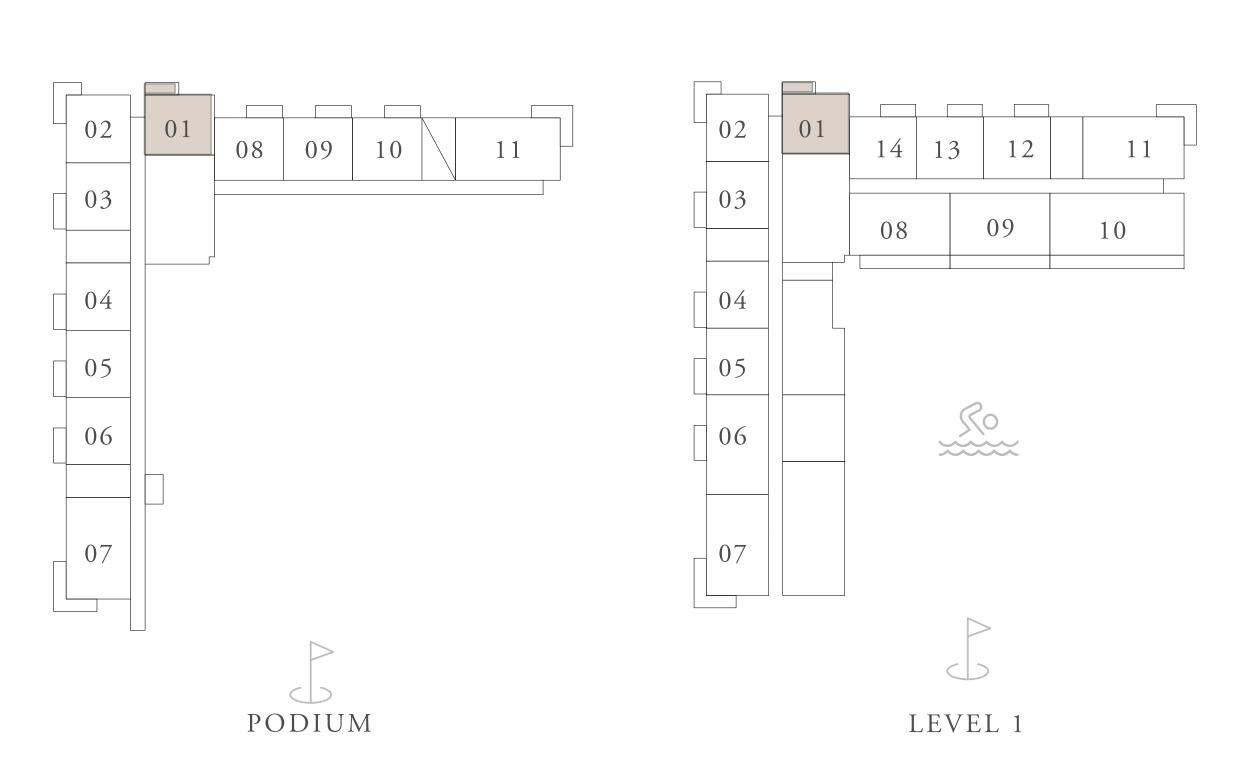
AP01, A101, A201, A301, A401, A501, A601, A701, A801, A901, A1001, A1101, A1201, A1301, A1401, A1501, A1601, A1701, A1801, A1901

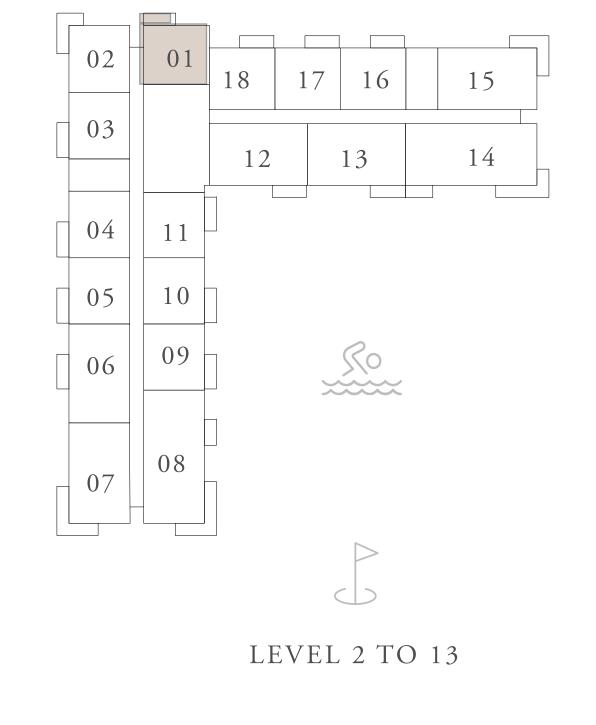
SUITE AREA	655.20 TO 658.86 SQ.FT.	60.87 TO 61.21 SQ.M.
BALCONY AREA	65.88 SQ.FT.	6.12 SQ.M.
TOTAL AREA	721.08 TO 724.74 SQ.FT.	66.99 TO 67.33 SQ.M.

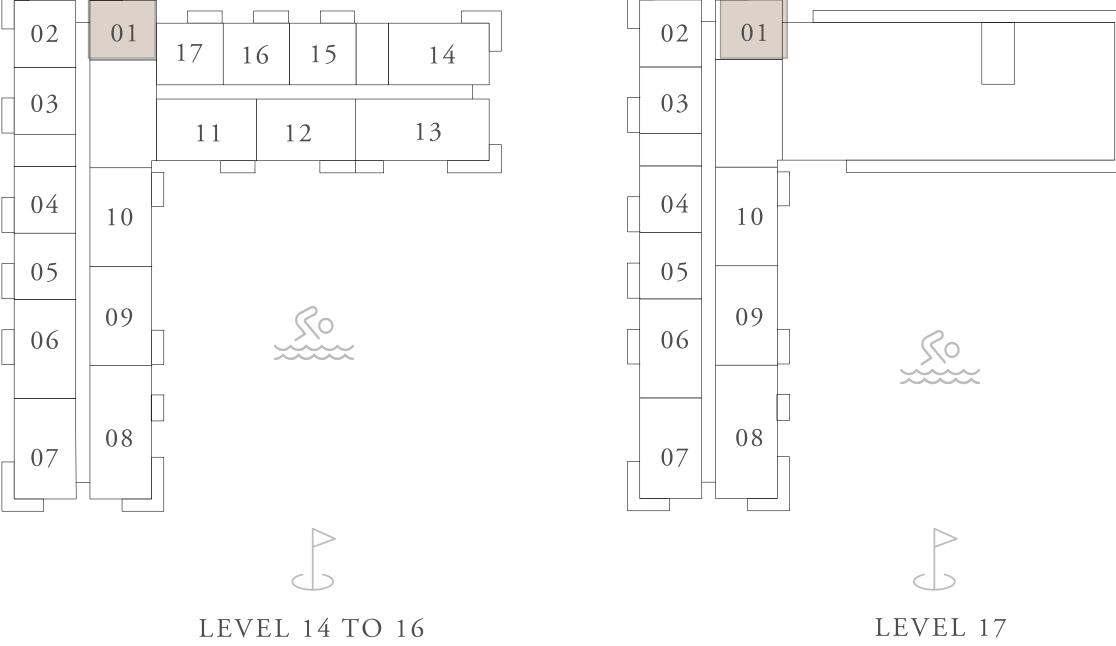
KEY PLANS

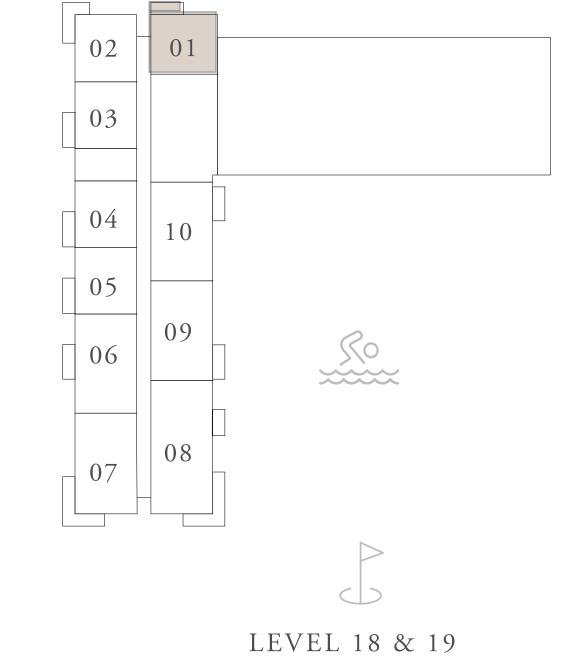












FLOOR PLAN 1. All dimensions are in imperial and metric, and measured from finish to finish excluding construction tolerances. 2. All materials, dimensions, and drawings are approximate only. 3. Information is subject to change without notice, at developer's absolute discretion. 4. Actual area may vary from the stated area. 5. Drawings not to scale. 6. All images used are for illustrative purposes only and do not represent the actual size, features, specifications, fittings, and furnishings. 7. The developer reserves the right to make revisions / alterations, at it's absolute discretion, without any liability whatsoever.



RESIDENCE

DUBAI HILLS ESTATE

## BUILDING A 1 BEDROOM TYPE 4

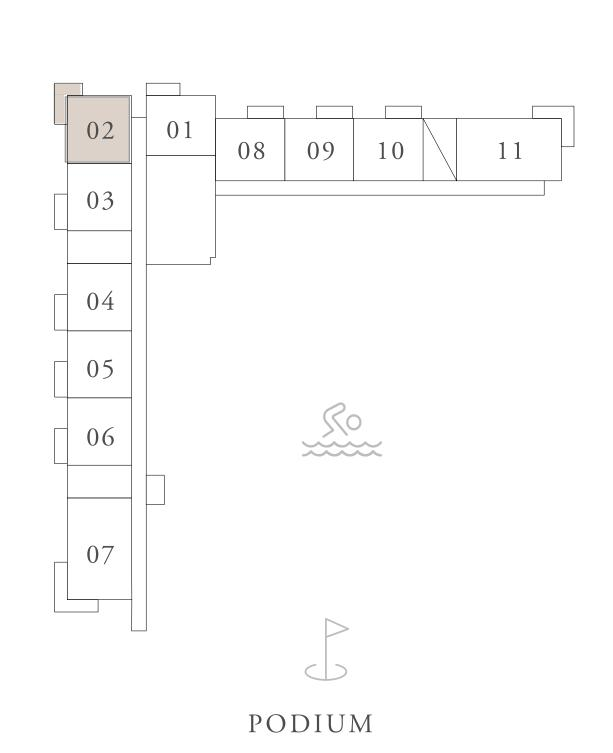
UNITS

APO2, A102, A202, A302, A402, A502, A602, A702, A802, A902, A1002, A1102, A1202, A1302, A1402, A1502, A1602, A1702, A1802, A1902

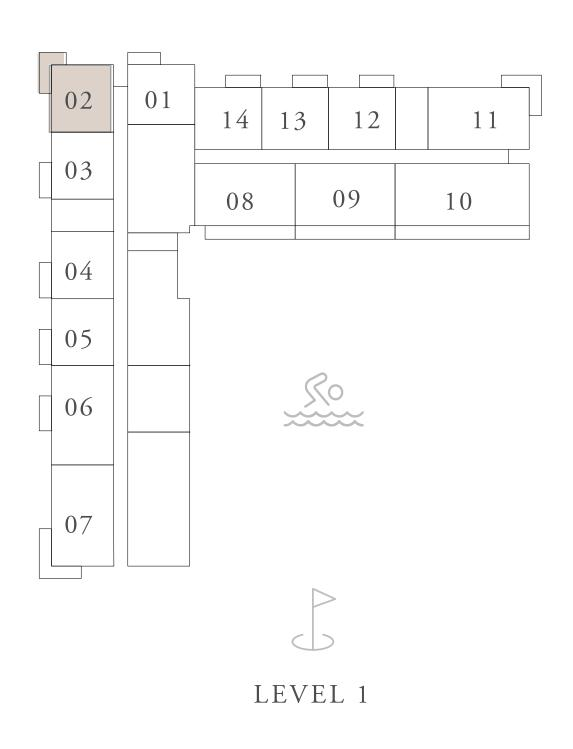
SUITE AREA	673.07 SQ.FT.	62.53 SQ.M.
BALCONY AREA	109.36 SQ.FT.	10.16 SQ.M.
TOTAL AREA	782.43 SQ.FT.	72.69 SQ.M.

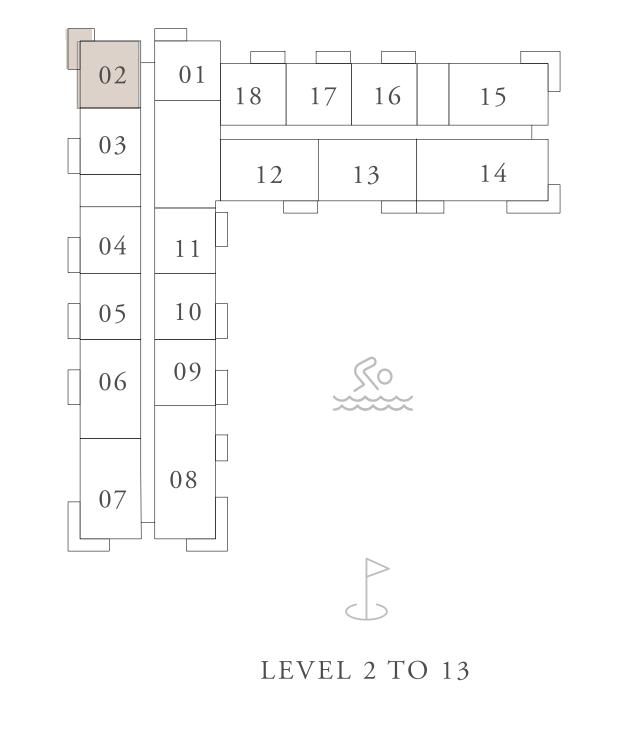


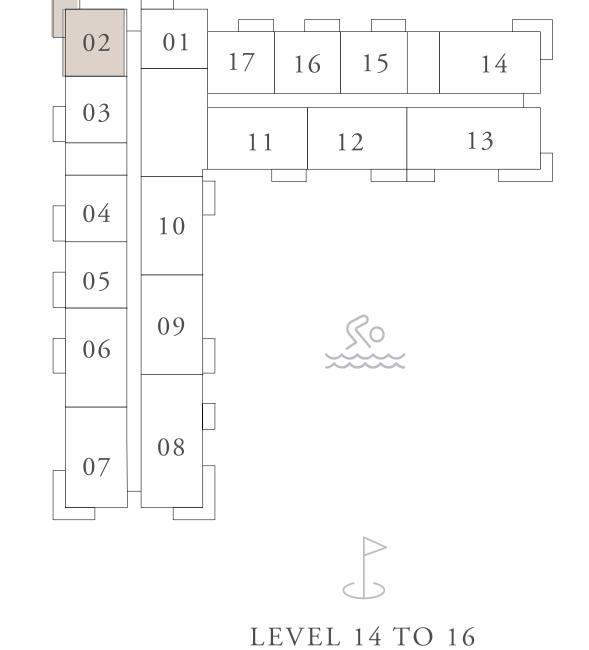


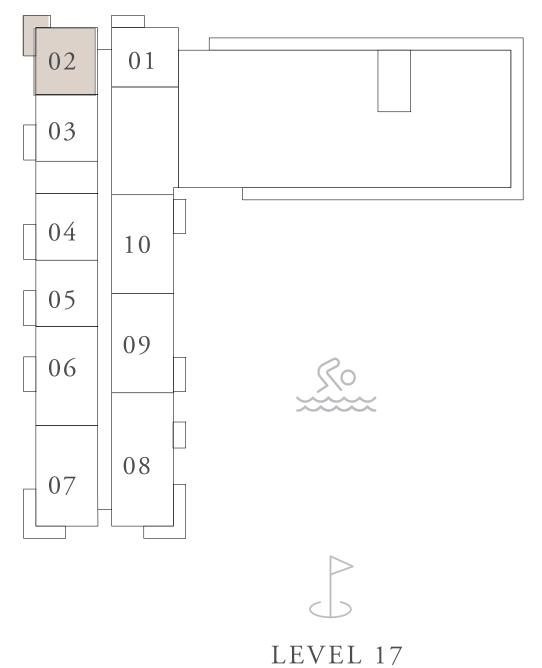


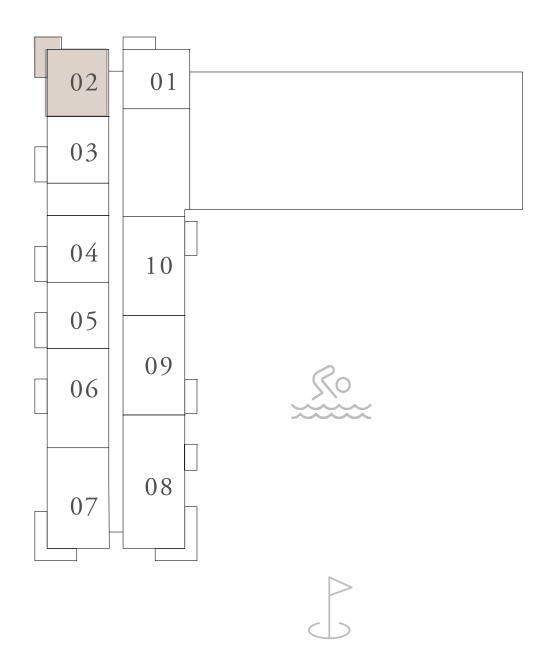
KEY PLANS











LEVEL 18 & 19

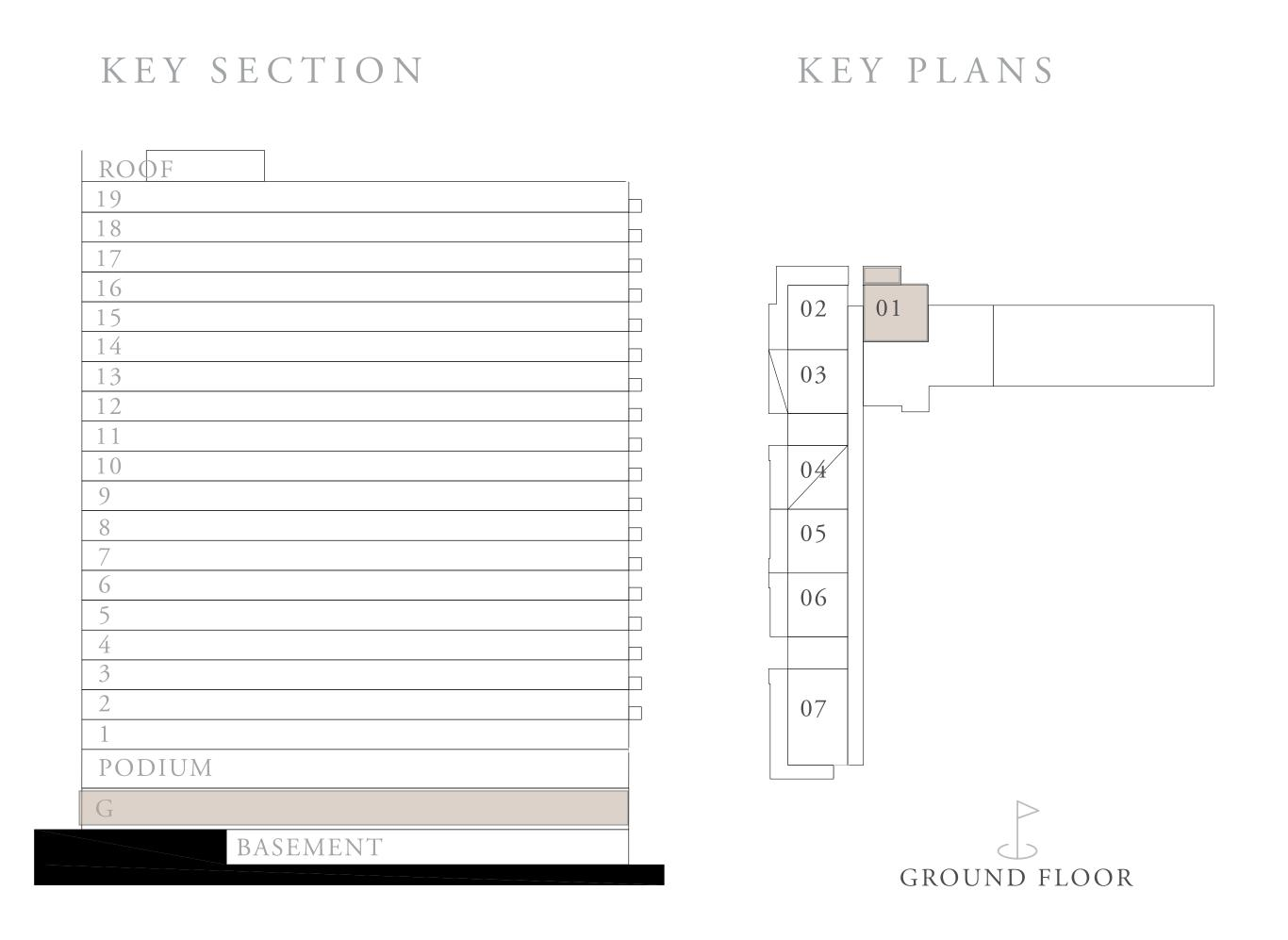


DUBAI HILLS ESTATE

# BUILDING A 1 BEDROOM TYPE 5

AG01

SUITE AREA	655.31 SQ.FT.	60.88 SQ.M.
BALCONY AREA	127.88 SQ.FT.	11.88 SQ.M.
TOTAL AREA	783.19 SQ.FT.	72.76 SQ.M.





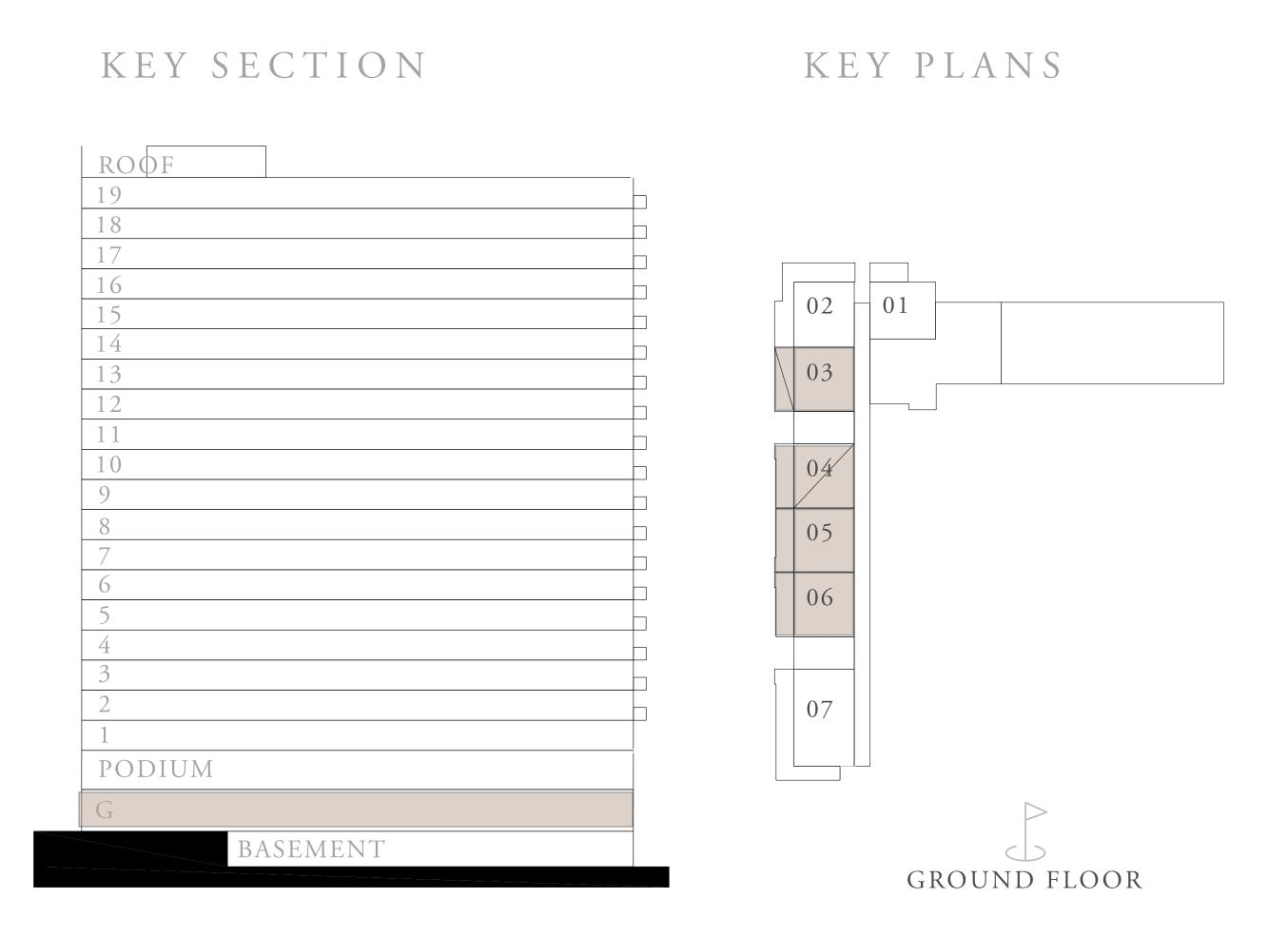


DUBAI HILLS ESTATE

# BUILDING A 1 BEDROOM TYPE 6

AG03, AG04, AG05, AG06

SUITE AREA	672.96 SQ.FT.	62.52 SQ.M.
BALCONY AREA	226.80 SQ.FT.	21.07 SQ.M.
TOTAL AREA	899.76 SQ.FT.	83.59 SQ.M.







DUBAI HILLS ESTATE

# BUILDING A 1 BEDROOM TYPE 7

	U	N	ΙΊ	S	
A	G	0 2	2		

SUITE AREA	672.96 SQ.FT.	62.52 SQ.M.
BALCONY AREA	454.88 SQ.FT.	42.26 SQ.M.
TOTAL AREA	1127.84 SQ.FT.	104.78 SQ.M.

# ROOF 19 18 17 16 15 14 13 12 11 10 9 8 7 6 5 4 3 2 1 PODIUM G BASEMENT REY PLANS KEY PLANS KEY PLANS KEY PLANS GROUNDFLOOR





#### RESIDENCE

DUBAI HILLS ESTATE

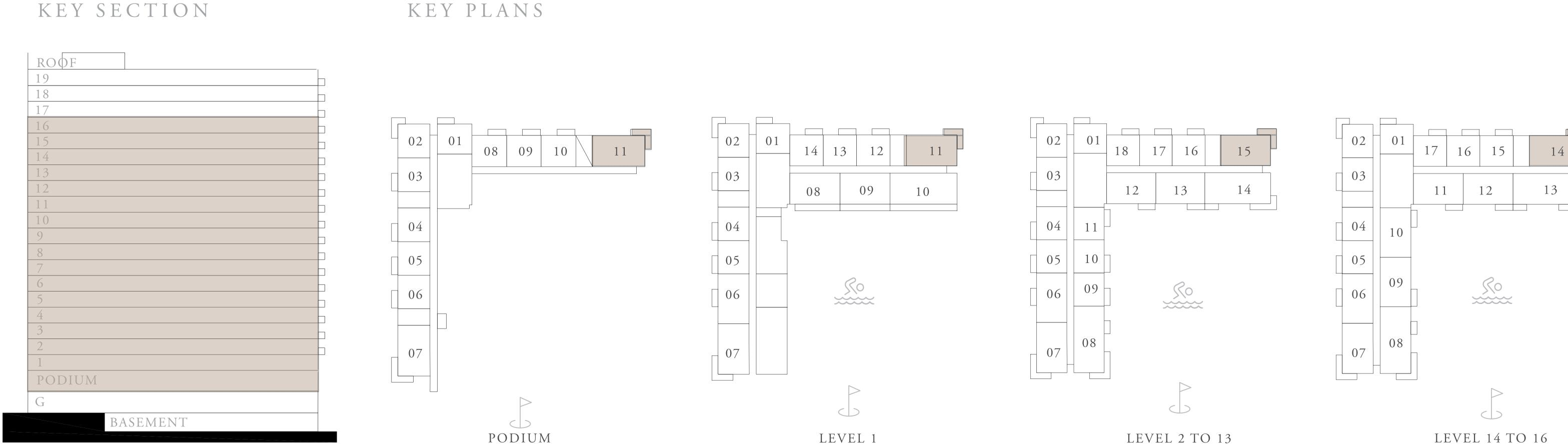
## BUILDING A 2 BEDROOM TYPE 1

UNITS

AP11, A111, A215, A315, A415, A515, A615, A715, A815, A915, A1015, A1115, A1215, A1315, A1414, A1514, A1614

SUITE AREA	1011.38 - 1016.54 SQ.FT.	93.96 - 94.44 SQ.M.
BALCONY AREA	137.46 SQ.FT.	12.77 SQ.M.
TOTAL AREA	1148.84 - 1154.00 SQ.FT.	106.73 - 107.21 SQ.M.







#### RESIDENCE

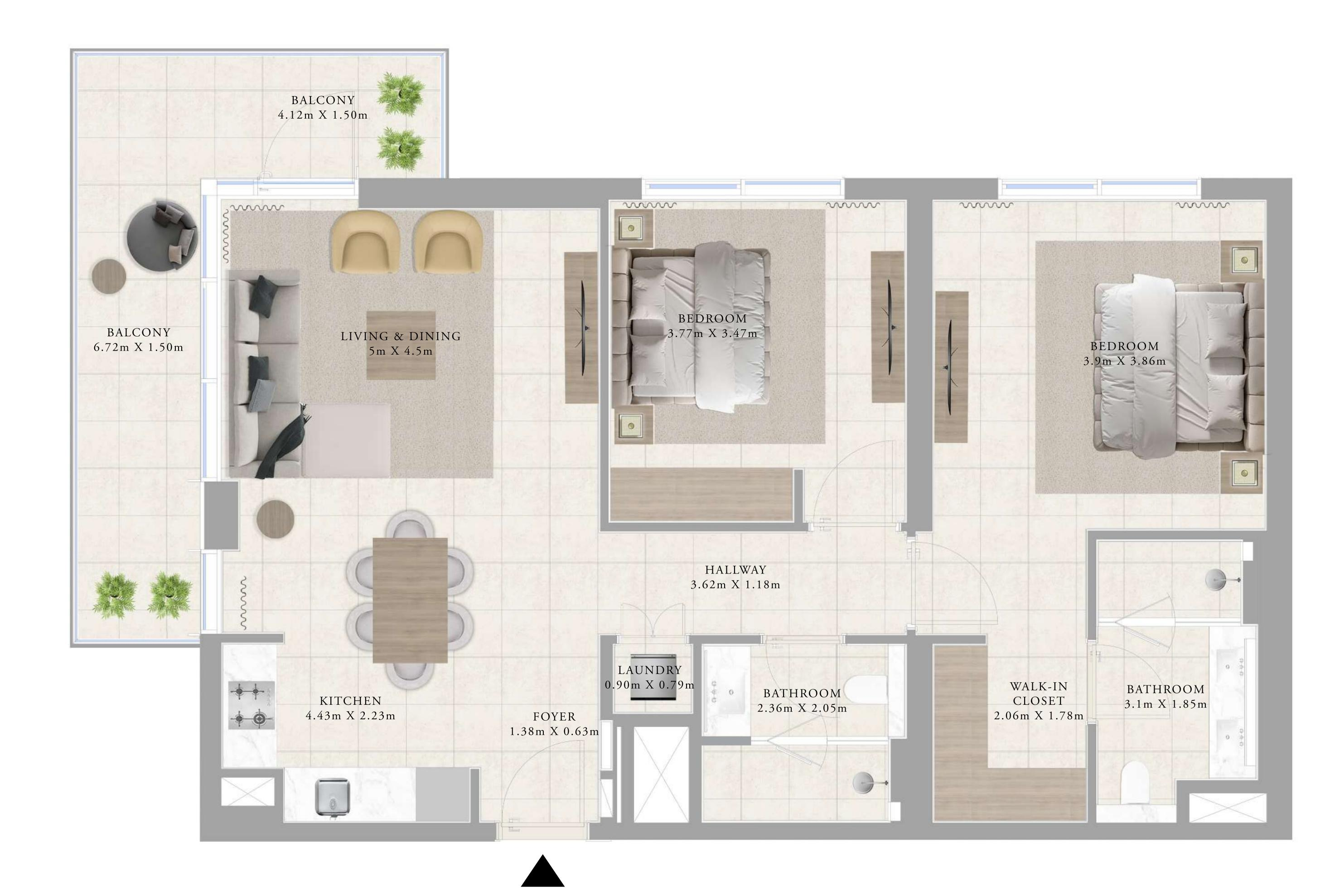
DUBAI HILLS ESTATE

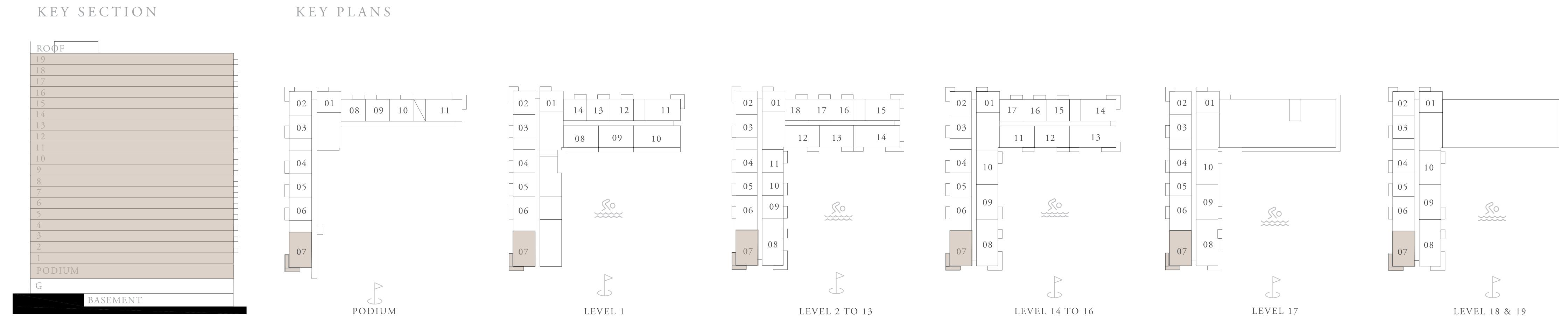
## BUILDING A 2 BEDROOM TYPE 2

#### UNITS

AP07, A107, A207, A307, A407, A507, A607, A707, A807, A907, A1007, A1107, A1207, A1307, A1407, A1507, A1607, A1707, A1807, A1907

SUITE AREA	1011.27 - 1016.44 SQ.FT.	93.95 - 94.43 SQ.M.
BALCONY AREA	159.95 SQ.FT.	14.86 SQ.M.
TOTAL AREA	1171.22 - 1176.39 SQ.FT.	108.81 - 109.29 SQ.M.







#### RESIDENCE

DUBAI HILLS ESTATE

# BUILDING A 2 BEDROOM TYPE 3

#### UNITS

A212, A213, A312, A313, A412, A413, A512, A513, A612, A613, A712, A713, A812, A813, A912, A913, A1012, A1013, A1112, A1113, A1212, A1213, A1313, A1411, A1412, A1511, A1512, A1611, A1612

SUITE AREA	1007.18 SQ.FT	93.57 SQ.M.
BALCONY AREA	75.02 SQ.FT.	6.97 SQ.M.
TOTAL AREA	1082.20 SQ.FT.	100.54 SQ.M.

# ROOF 19 18 17 16 15 14 13 12 11 10 9 8 7 6 5 5 4 3 2 1 PODIUM G BASEMENT KEY PLANS LEVEL 2 TO 13 LEVEL 2 TO 13 LEVEL 14 TO 16





DUBAI HILLS ESTATE

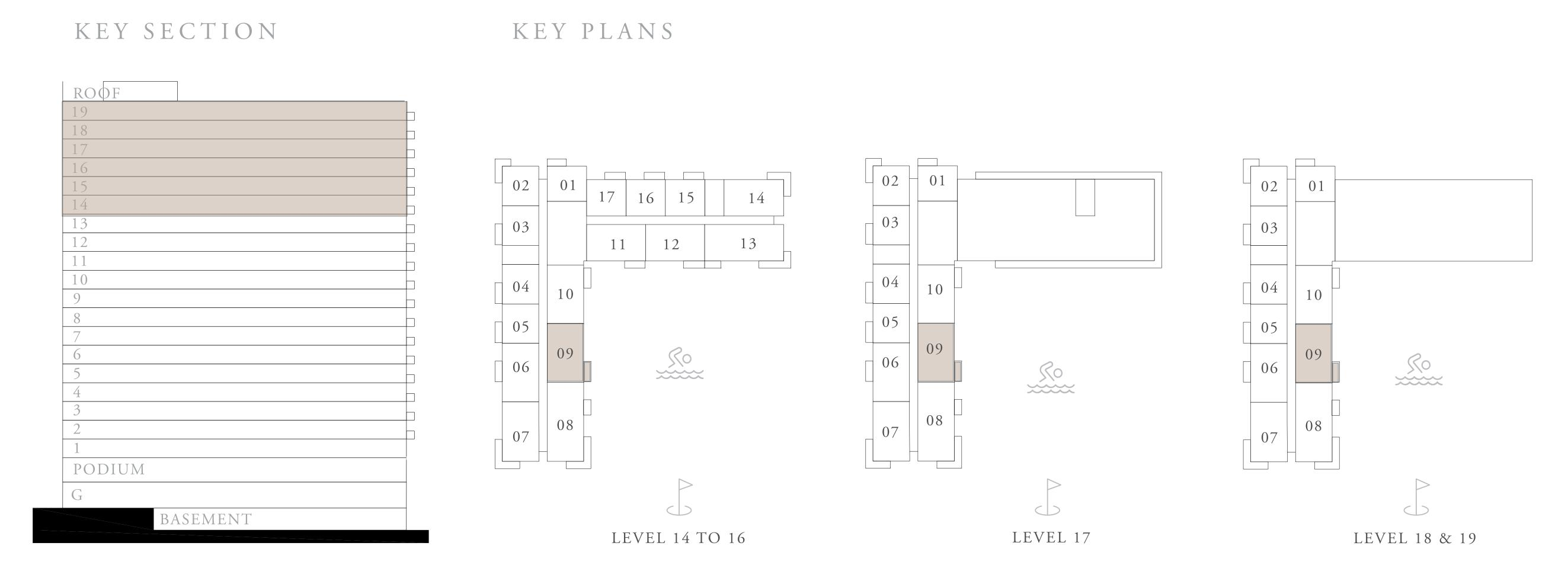
## BUILDING A 2 BEDROOM TYPE 4

UNITS

A1409, A1509, A1609, A1709, A1809, A1909

SUITE AREA	1005.24 SQ.FT.	93.39 SQ.M.
BALCONY AREA	71.04 SQ.FT.	6.60 SQ.M.
TOTAL AREA	1076.28 SQ.FT.	99.99 SQ.M.







DUBAI HILLS ESTATE

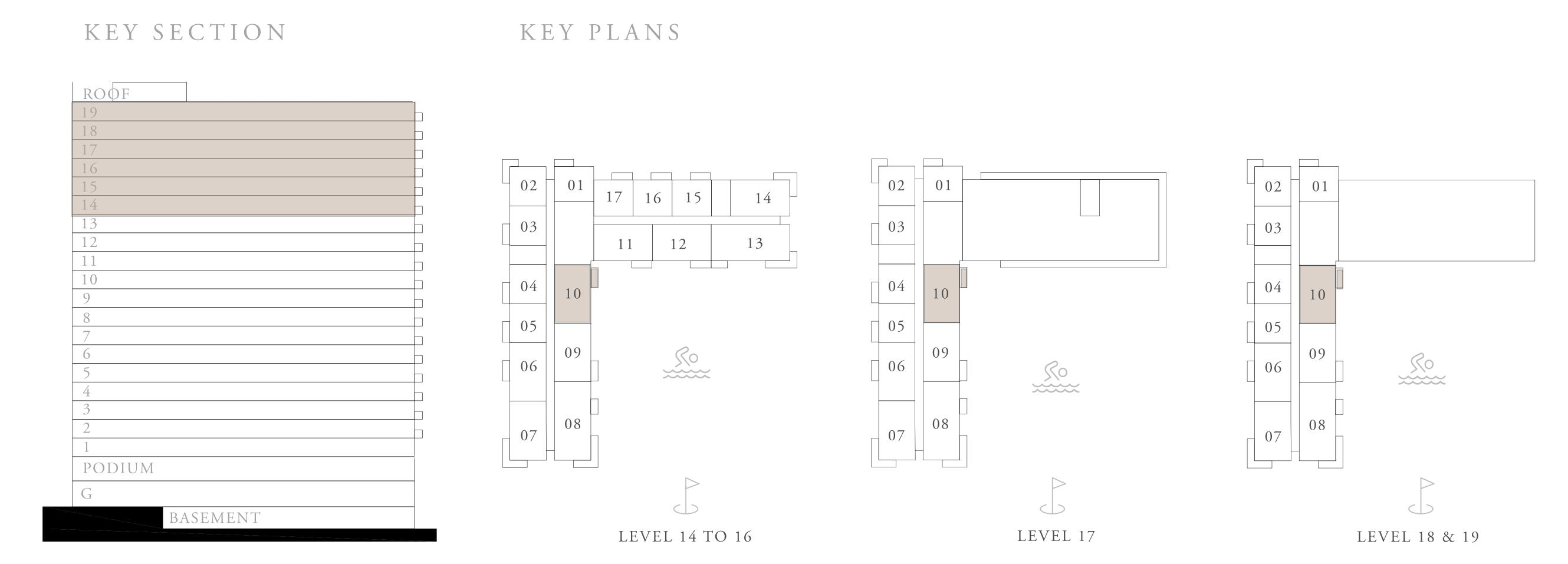
# BUILDING A 2 BEDROOM TYPE 5

#### UNITS

A1410, A1510, A1610, A1710, A1810, A1910

SUITE AREA	1000.07 SQ.FT.	92.91 SQ.M.
BALCONY AREA	68.24 SQ.FT.	6.34 SQ.M.
TOTAL AREA	1068.31 SQ.FT.	99.25 SQ.M.





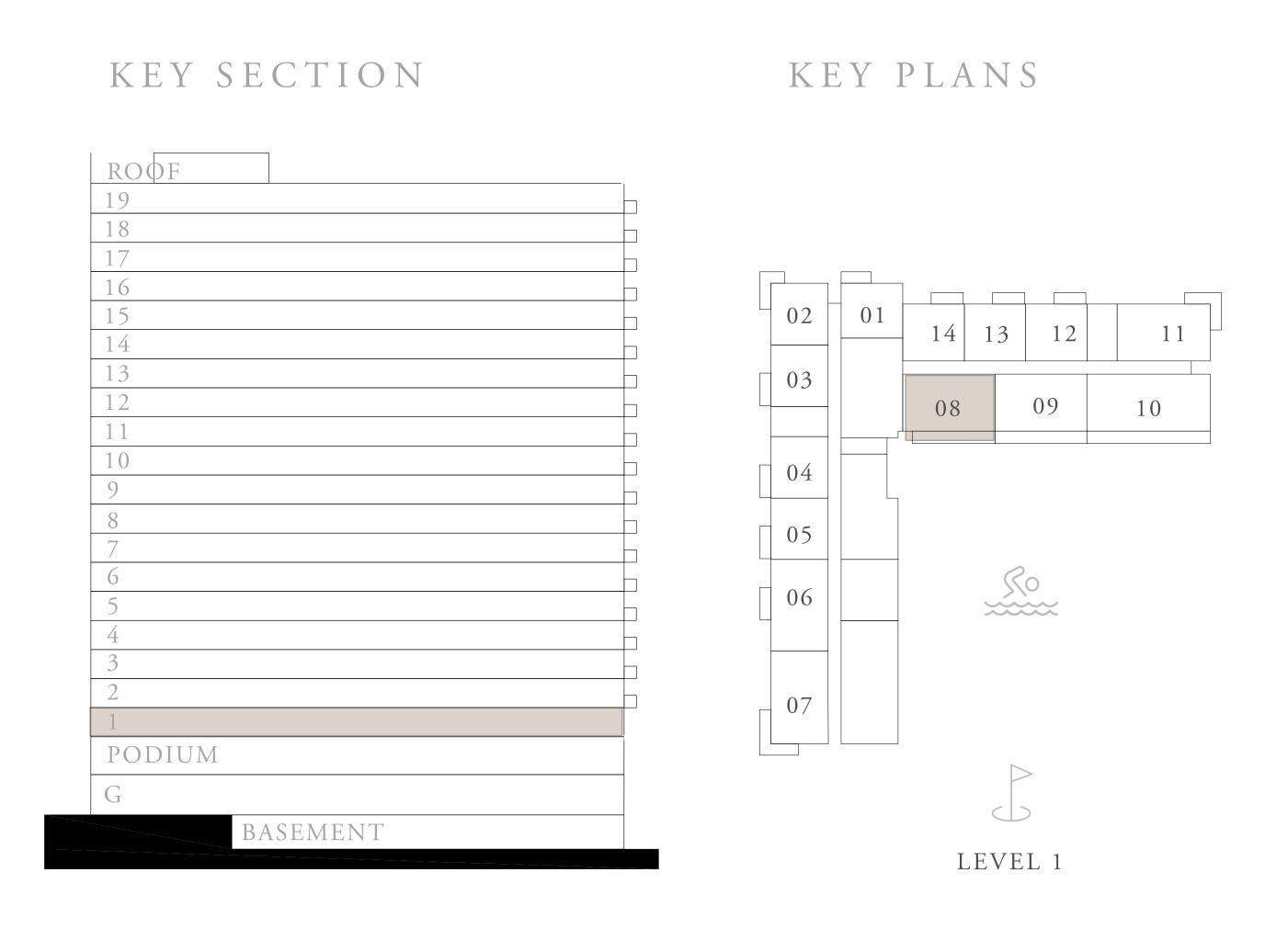


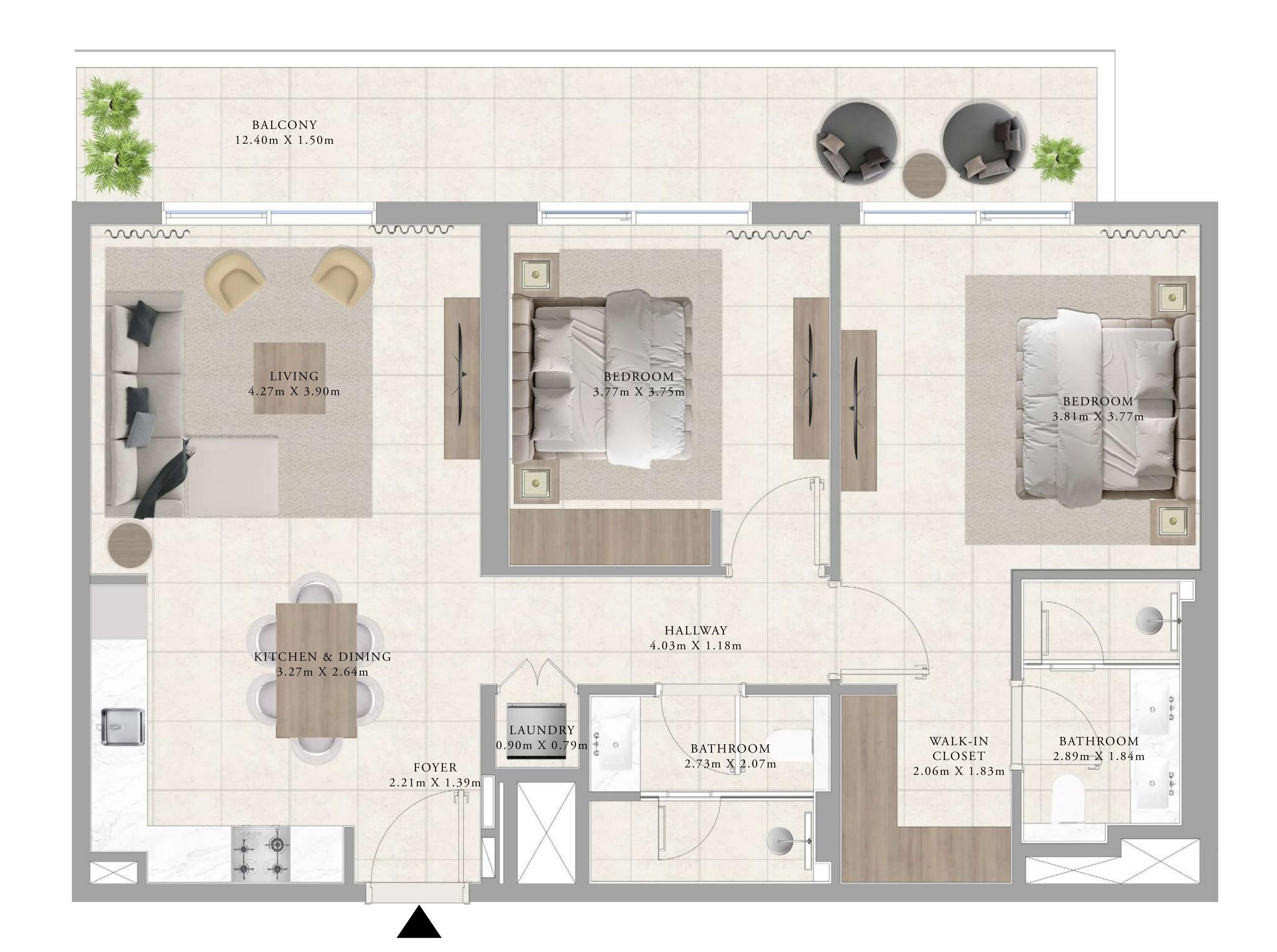
DUBAI HILLS ESTATE

## BUILDING A 2 BEDROOM TYPE 6

A 1 0 8

SUITE AREA	1010.95 SQ.FT.	93.92 SQ.M.
BALCONY AREA	184.71 SQ.FT.	17.16 SQ.M.
TOTAL AREA	1195.66 SQ.FT.	111.08 SQ.M.





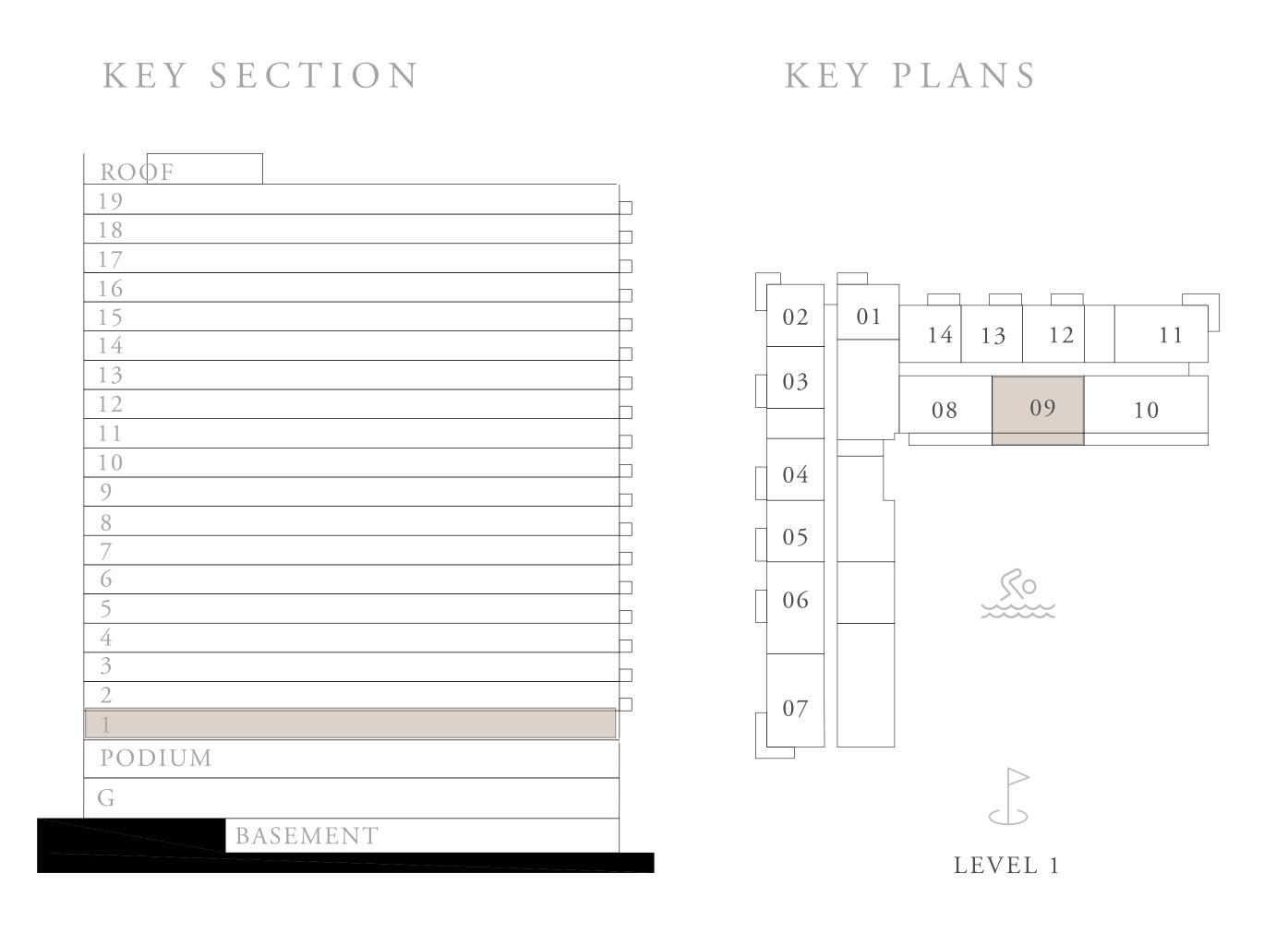


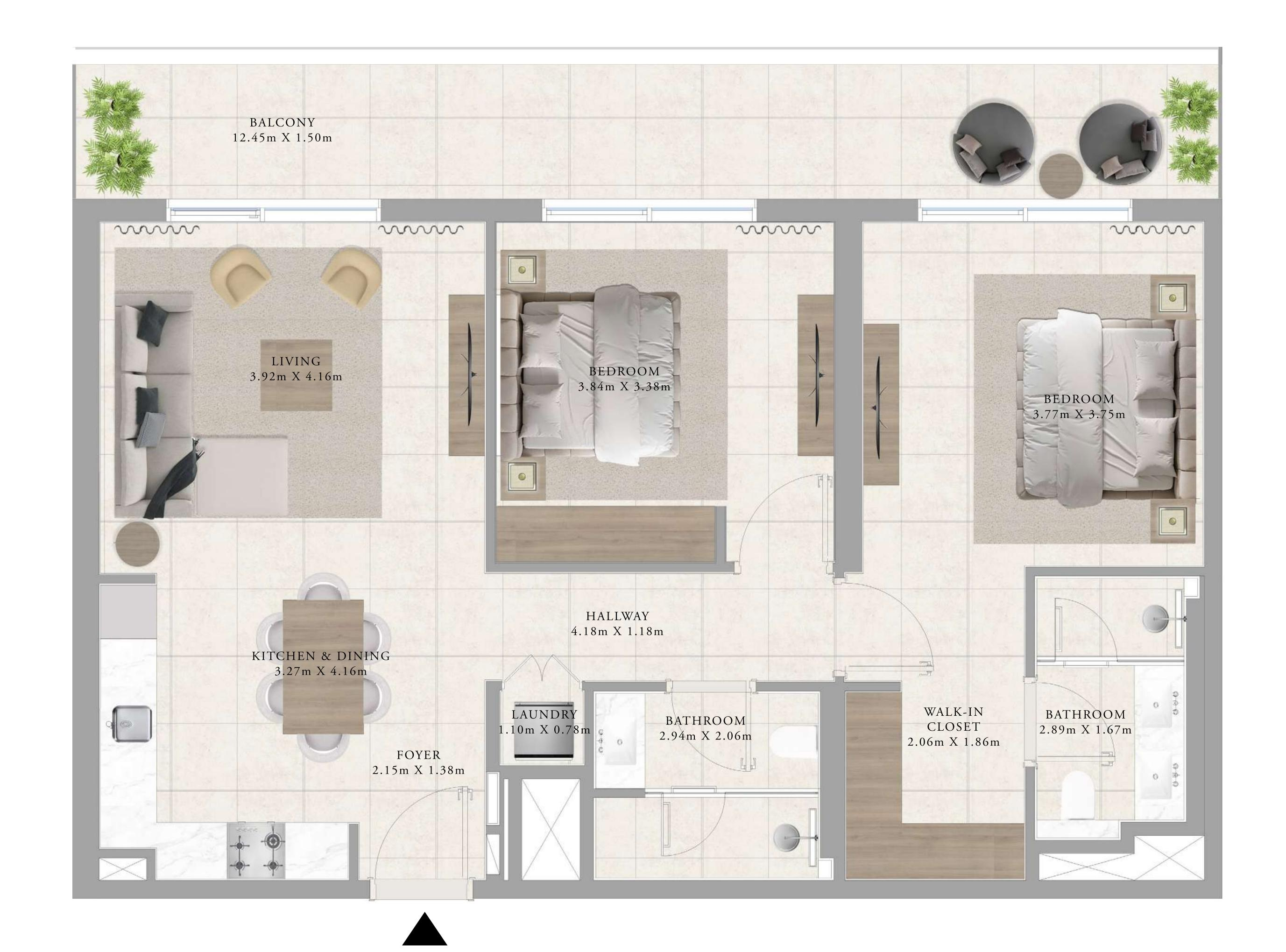
DUBAI HILLS ESTATE

# BUILDING A 2 BEDROOM TYPE 7

UNITS A109

SUITE AREA	1007.18 SQ.FT.	93.57 SQ.M.
BALCONY AREA	208.60 SQ.FT.	19.38 SQ.M.
TOTAL AREA	1215.78 SQ.FT.	112.95 SQ.M.





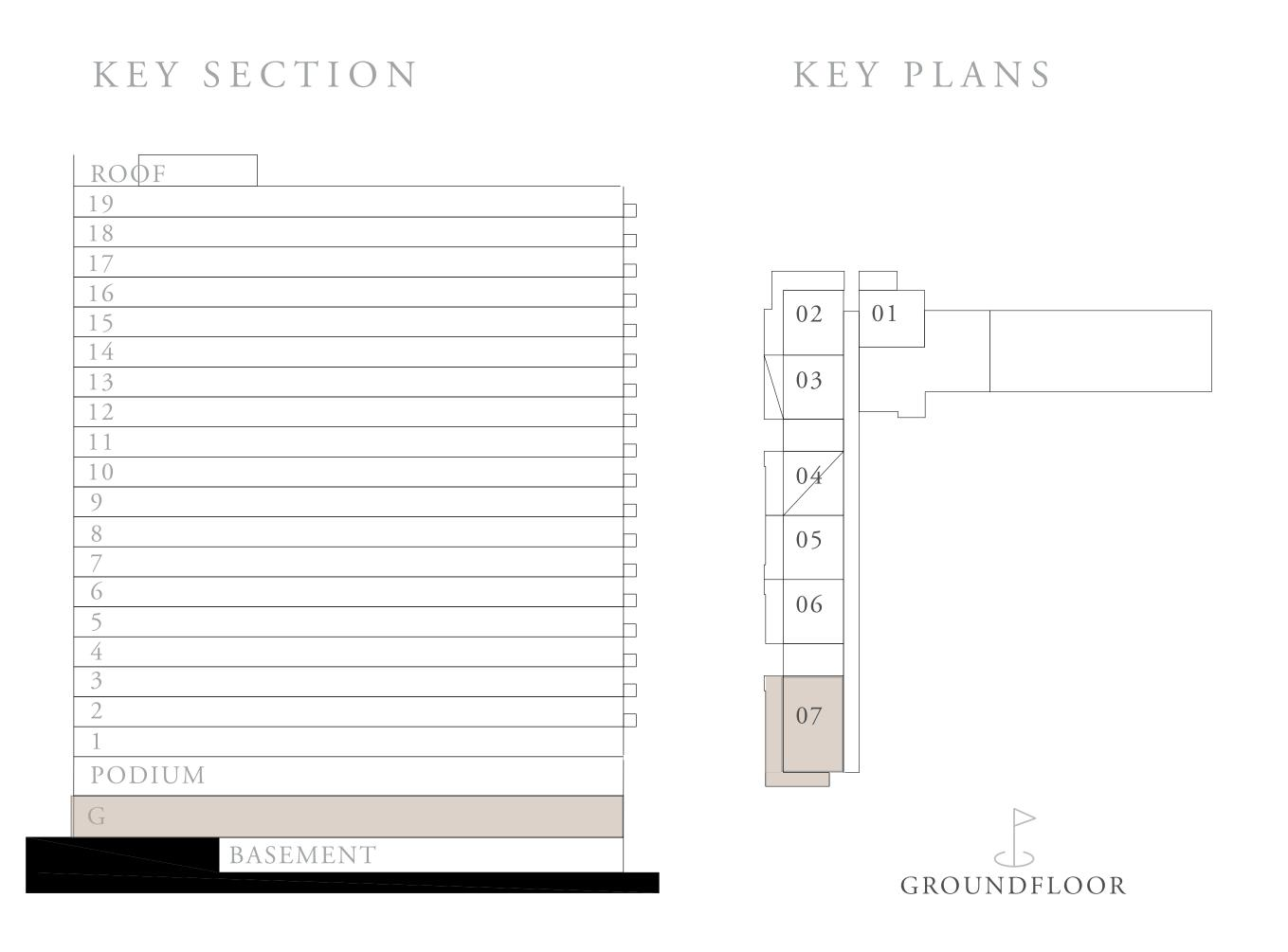


DUBAI HILLS ESTATE

# BUILDING A 2 BEDROOM TYPE 8

UNITS AG07

SUITE AREA	1011.16 SQ.FT.	93.94 SQ.M.
BALCONY AREA	519.79 SQ.FT.	48.29 SQ.M.
TOTAL AREA	1530.95 SQ.FT.	142.23 SQ.M.







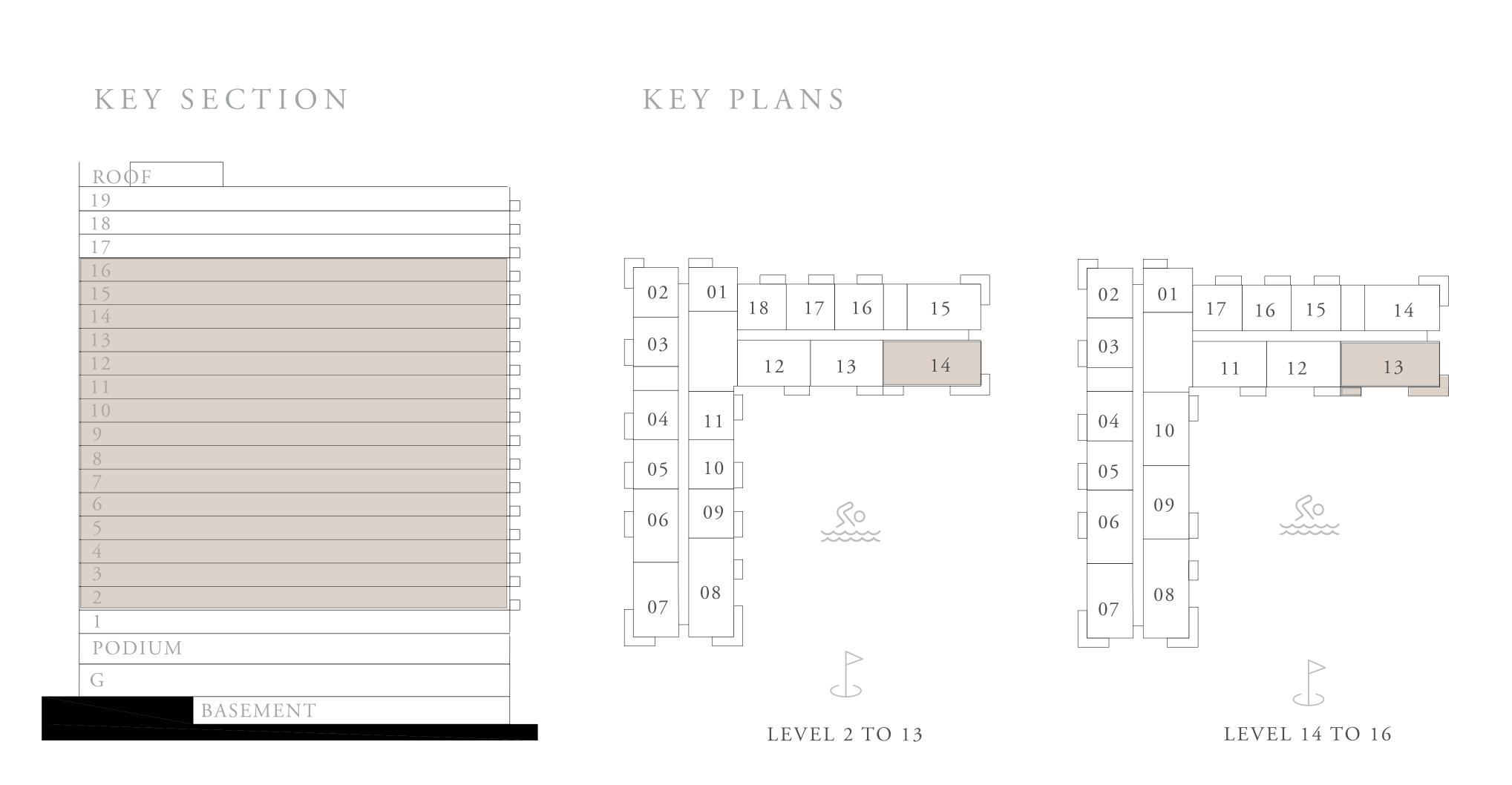
DUBAI HILLS ESTATE

## BUILDING A 3 BEDROOM TYPE 1

UNITS

A214, A314, A414, A514, A614, A714, A814, A914, A1014, A1114, A1214, A1314, A1413, A1513, A1613

SUITE AREA	1355.28 SQ.FT.	125.91 SQ.M.
BALCONY AREA	200.10 SQ.FT.	18.59 SQ.M.
TOTAL AREA	1555.38 SQ.FT.	144.50 SQ.M.







DUBAI HILLS ESTATE

## BUILDING A 3 BEDROOM TYPE 2

#### UNIT

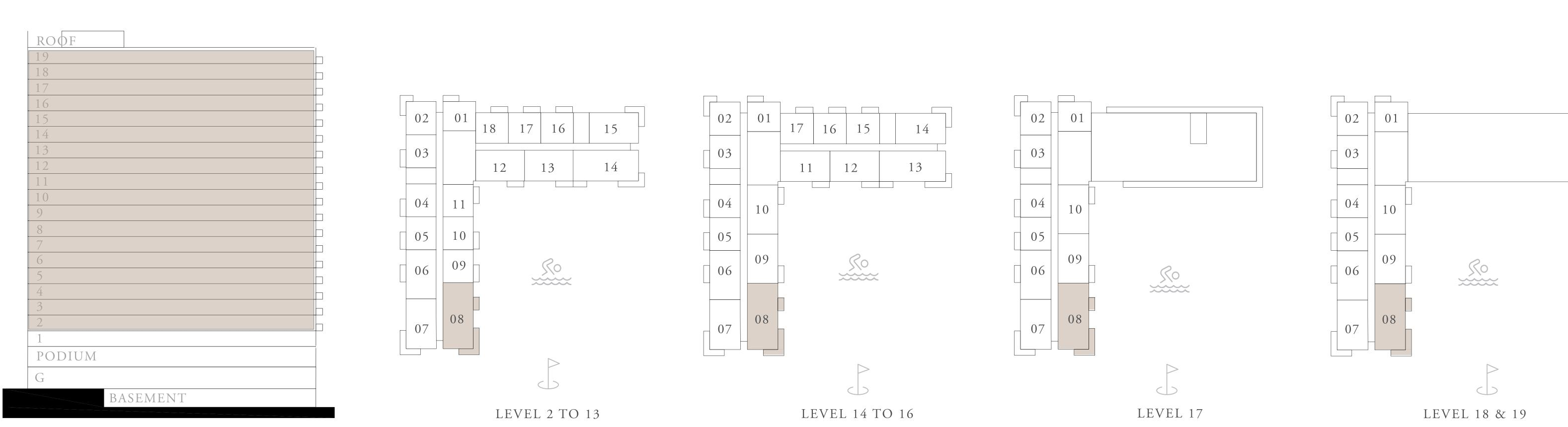
KEY SECTION

A208, A308, A408, A508, A608, A708, A808, A908, A1008, A1108, A1208, A1308, A1408, A1508, A1608, A1708, A1808, A1908

SUITE AREA	1356.36 SQ.FT.	126.01 SQ.M.
BALCONY AREA	224.75 SQ.FT.	20.88 SQ.M.
TOTAL AREA	1581.11 SQ.FT.	146.89 SQ.M.

KEY PLANS





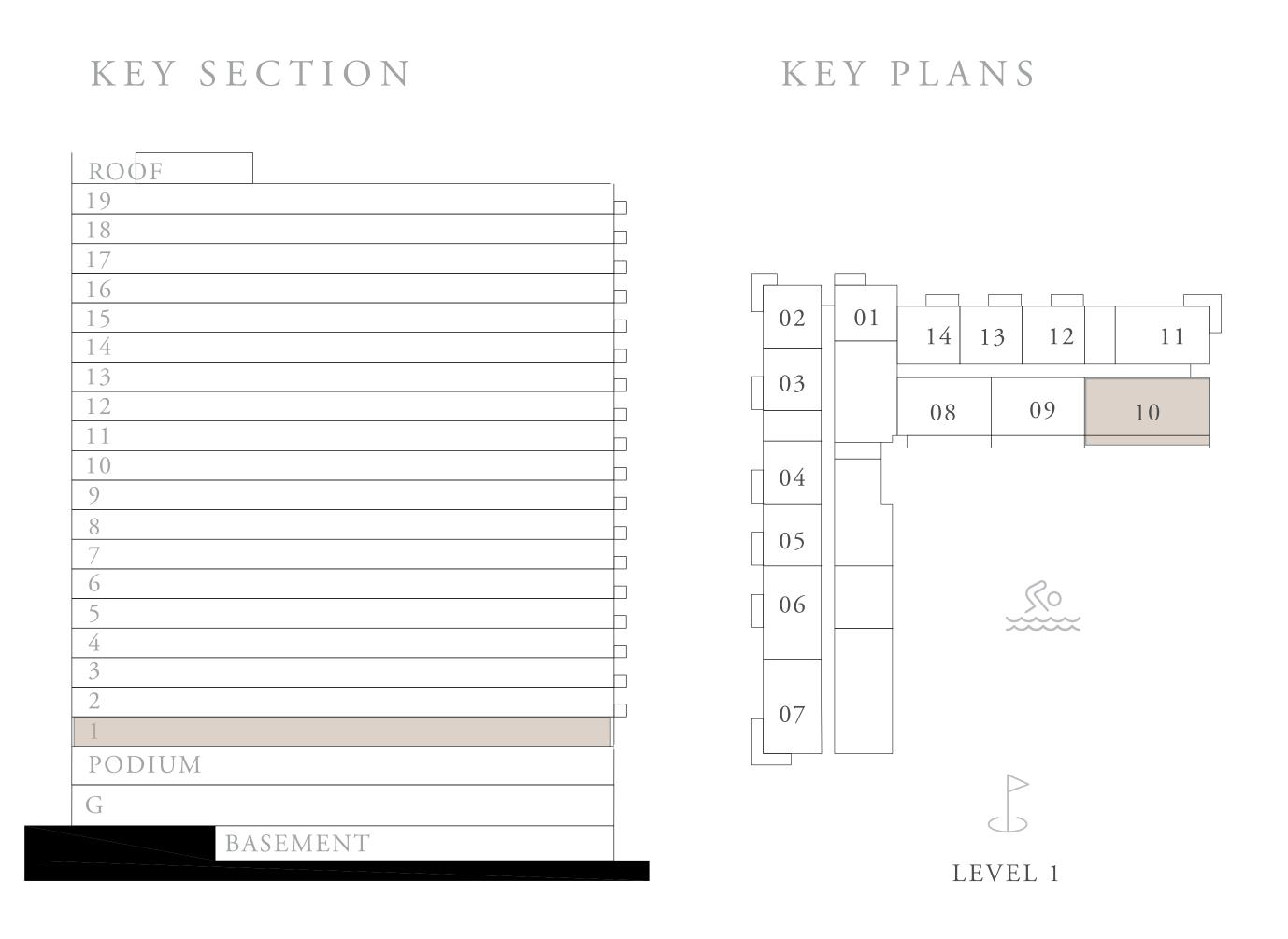


DUBAI HILLS ESTATE

# BUILDING A 3 BEDROOM TYPE 3

UNITS A110

SUITE AREA	1355.28 SQ.FT.	125.91 SQ.M.
BALCONY AREA	276.85 SQ.FT.	25.72 SQ.M.
TOTAL AREA	1632.13 SQ.FT.	151.63 SQ.M.







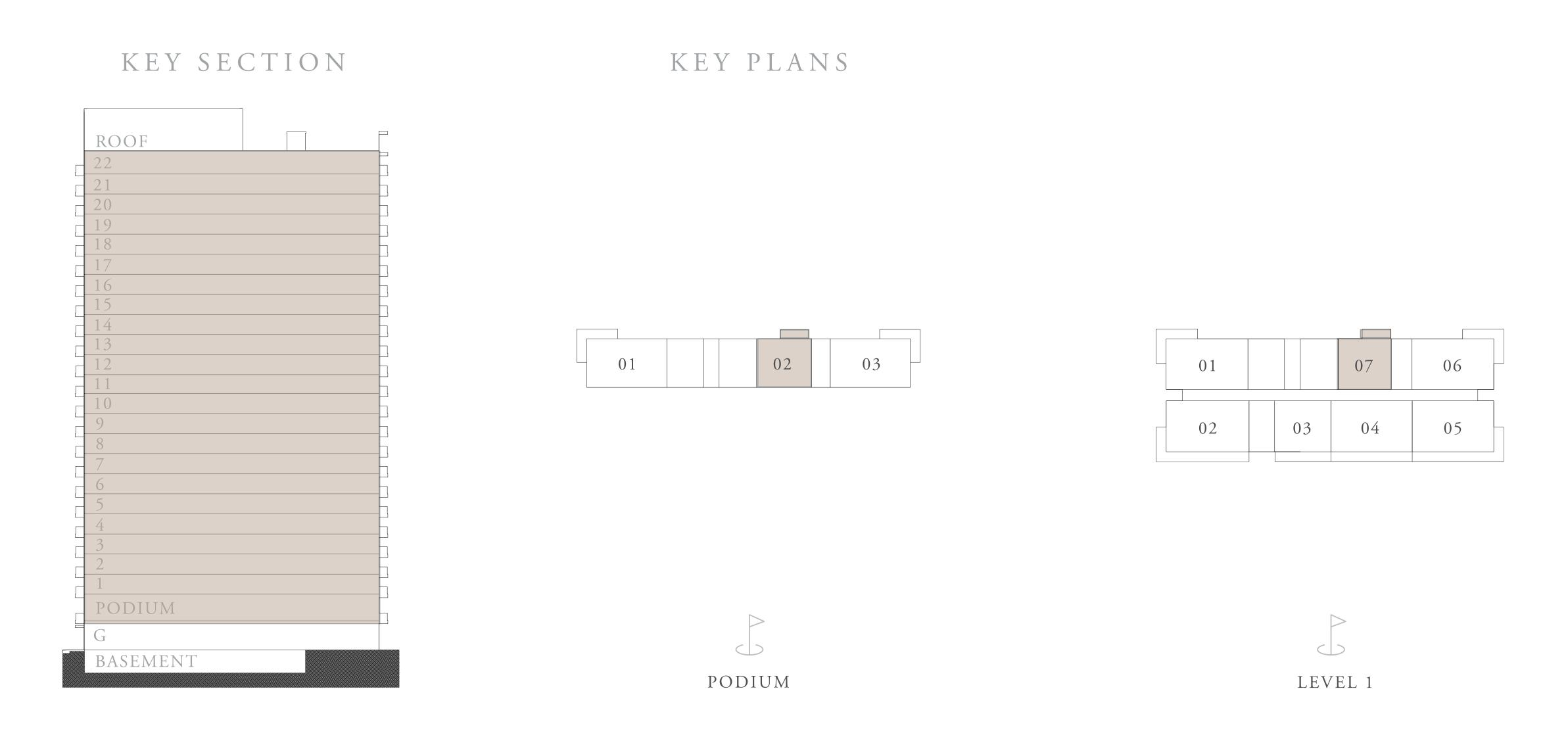
DUBAI HILLS ESTATE

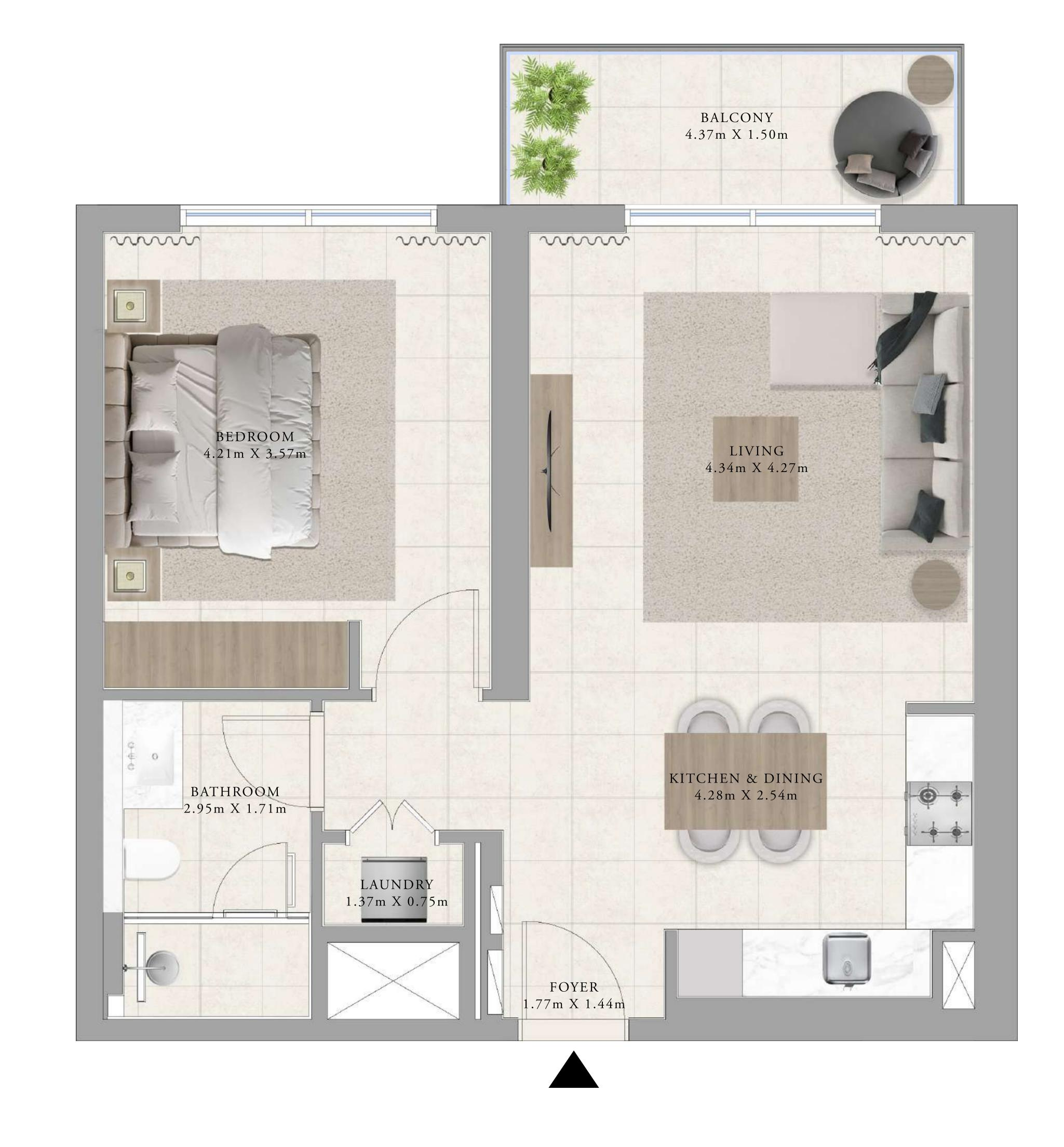
## BUILDING B 1 BEDROOM TYPE 1

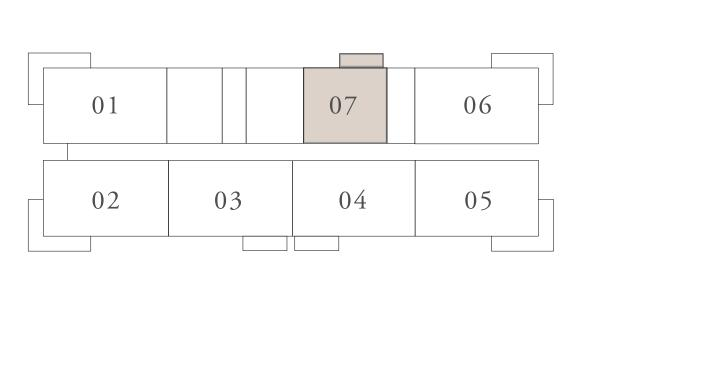
#### UNIT

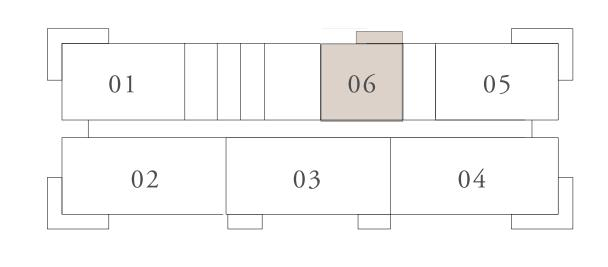
BP02, B107, B207, B307, B407, B507, B607, B707, B807, B907, B1007, B1107, B1207, B1307, B1407, B1507, B1607, B1706, B1806, B1906, B2006, B2106, B2206

SUITE AREA	670.48 - 675.87 SQ.FT.	62.29 - 62.79 SQ.M.
BALCONY AREA	72.12 SQ.FT.	6.70 SQ.M.
TOTAL AREA	742.60 - 747.99 SQ.FT.	68.99 - 69.49 SQ.M.



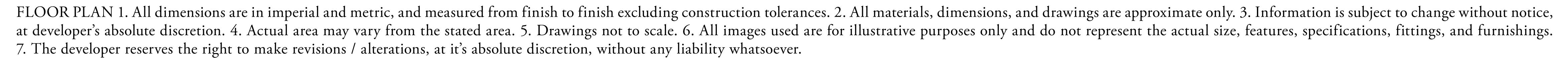














DUBAI HILLS ESTATE

# BUILDING B 1 BEDROOM TYPE 2

UNITS B103

SUITE AREA	668.87 SQ.FT.	62.14 SQ.M.
BALCONY AREA	139.50 SQ.FT.	12.96 SQ.M.
TOTAL AREA	808.37 SQ.FT.	75.10 SQ.M.

# ROOF 22 21 20 19 18 17 16 15 14 13 12 11 10 9 8 7 6 5 4 3 2 1 PODIUM G BASEMENT KEY PLANS KEY PLANS KEY PLANS LEVEL 1





DUBAI HILLS ESTATE

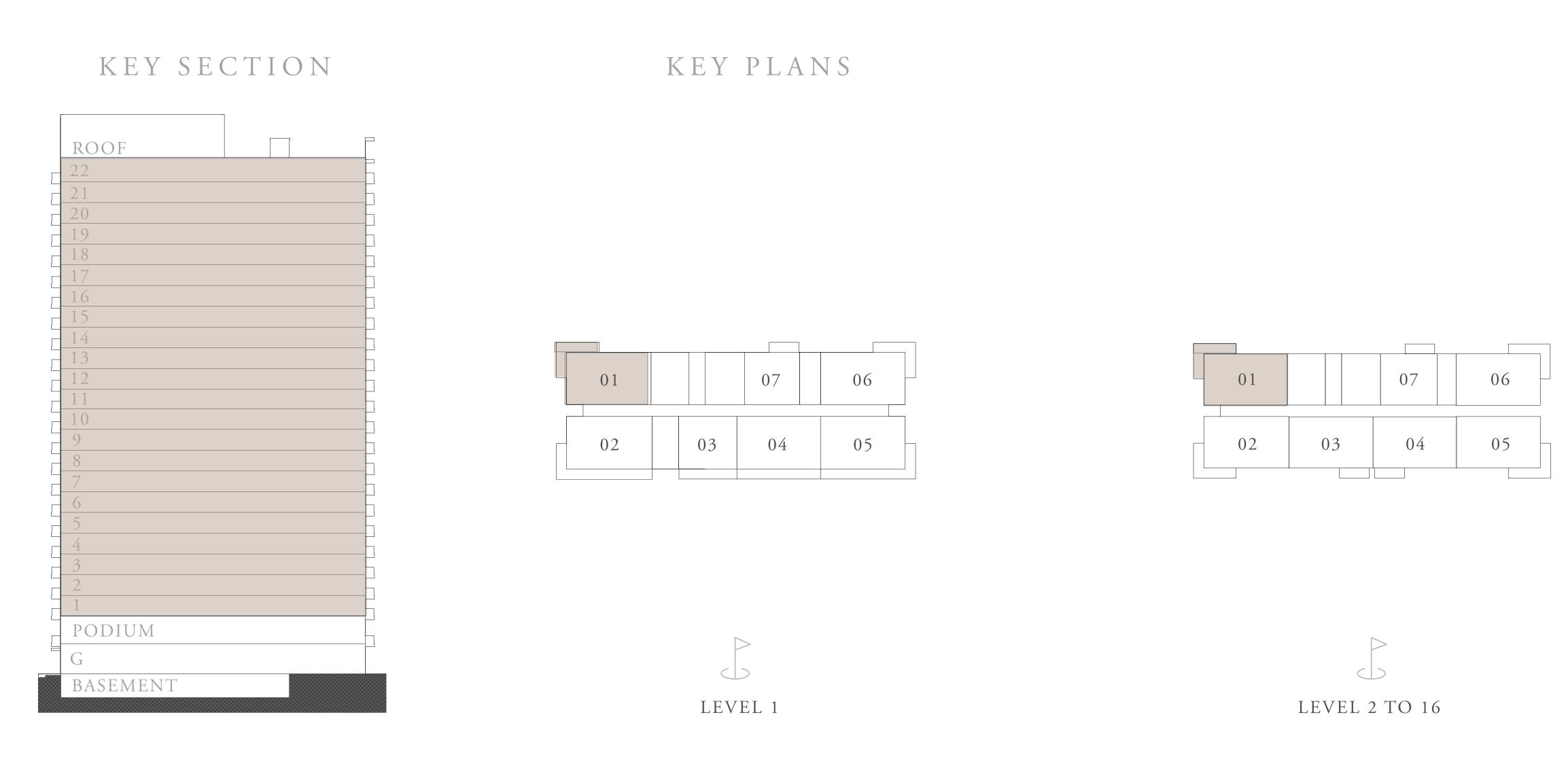
## BUILDING B 2 BEDROOM TYPE 1A

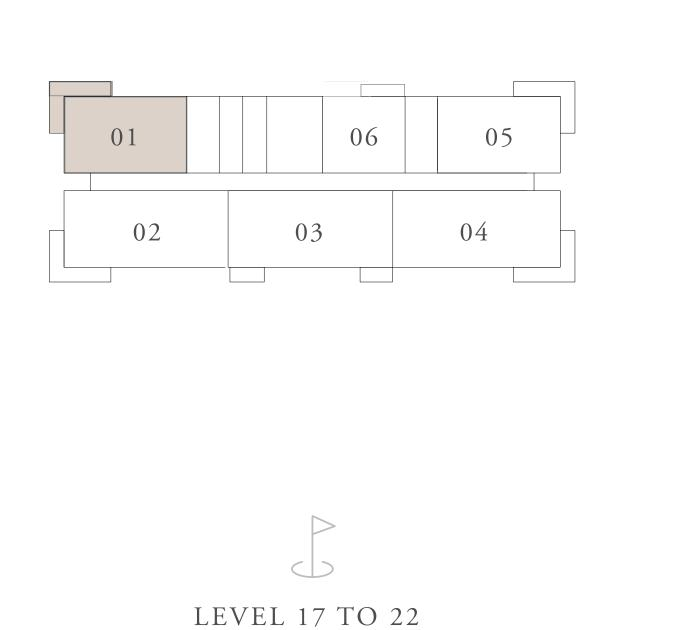
#### UNITS

B101, B201, B301, B401, B501, B601, B701, B801, B901, B1001, B1101, B1201, B1301, B1401, B1501, B1601, B1701, B1801, B1901, B2001, B2101, B2201

SUITE AREA	1012.88 SQ.FT.	94.10 SQ.M.
BALCONY AREA	165.98 SQ.FT.	15.42 SQ.M.
TOTAL AREA	1178.86 SQ.FT.	109.52 SQ.M.









#### DUBAI HILLS ESTATE

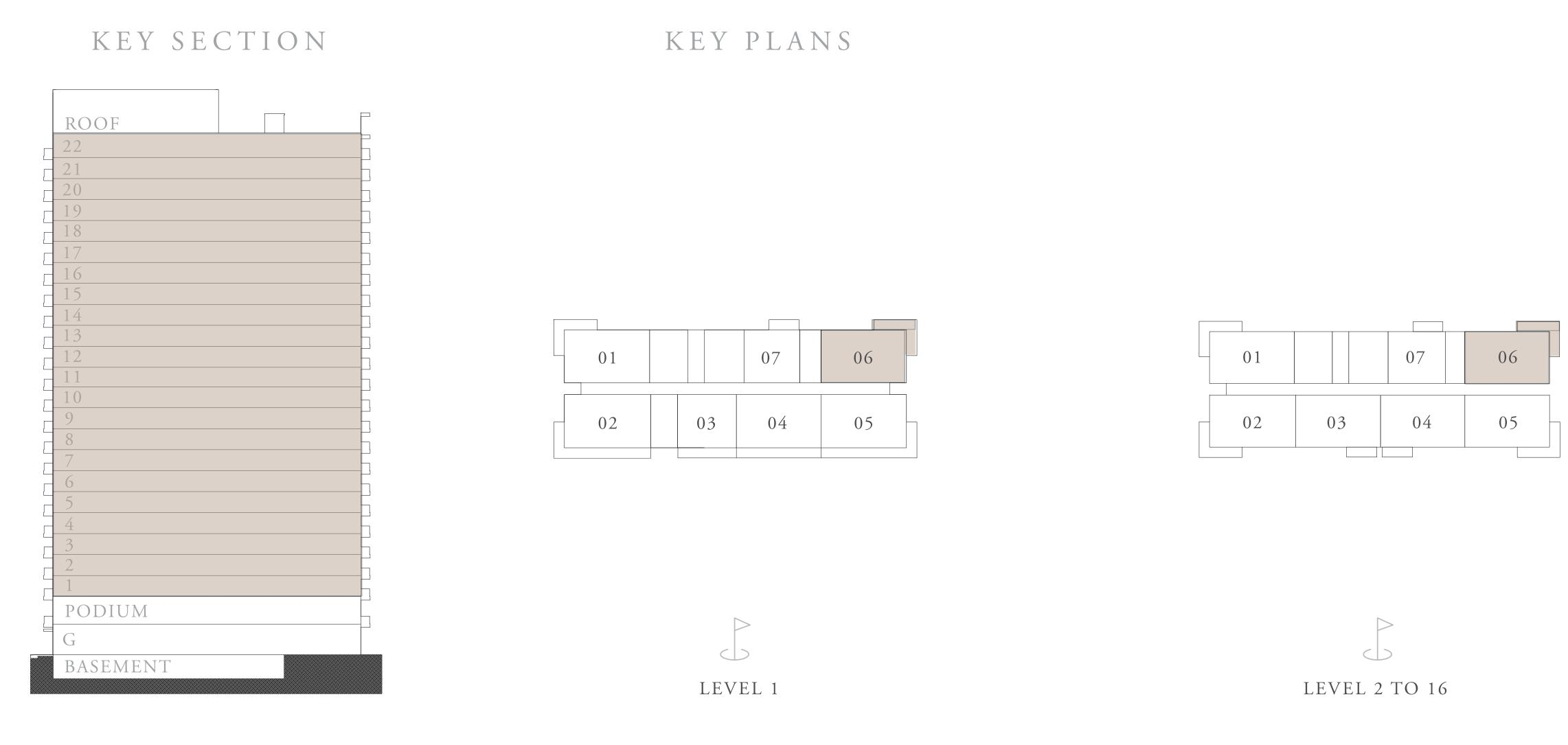
## BUILDING B 2 BEDROOM TYPE 1B

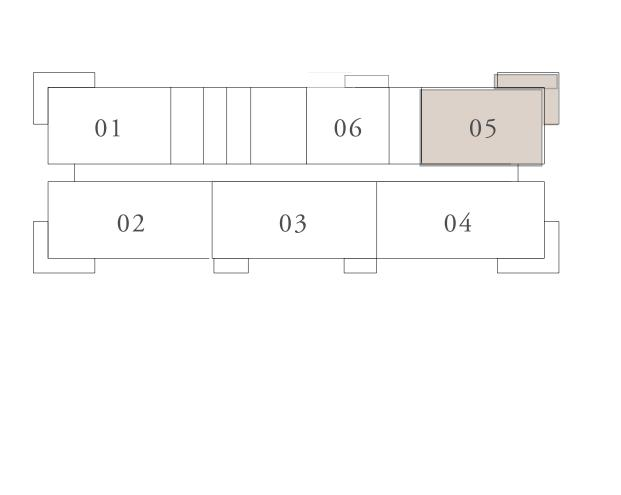
#### UNITS

B106, B206, B306, B406, B506, B606, B706, B806, B906, B1006, B1106, B1206, B1306, B1406, B1506, B1606, B1705, B1805, B1905, B2005, B2105, B2205

SUITE AREA	1013.42 SQ.FT.	94.15 SQ.M.
BALCONY AREA	165.44 SQ.FT.	15.37 SQ.M.
TOTAL AREA	1178.86 SQ.FT.	109.52 SQ.M.











DUBAI HILLS ESTATE

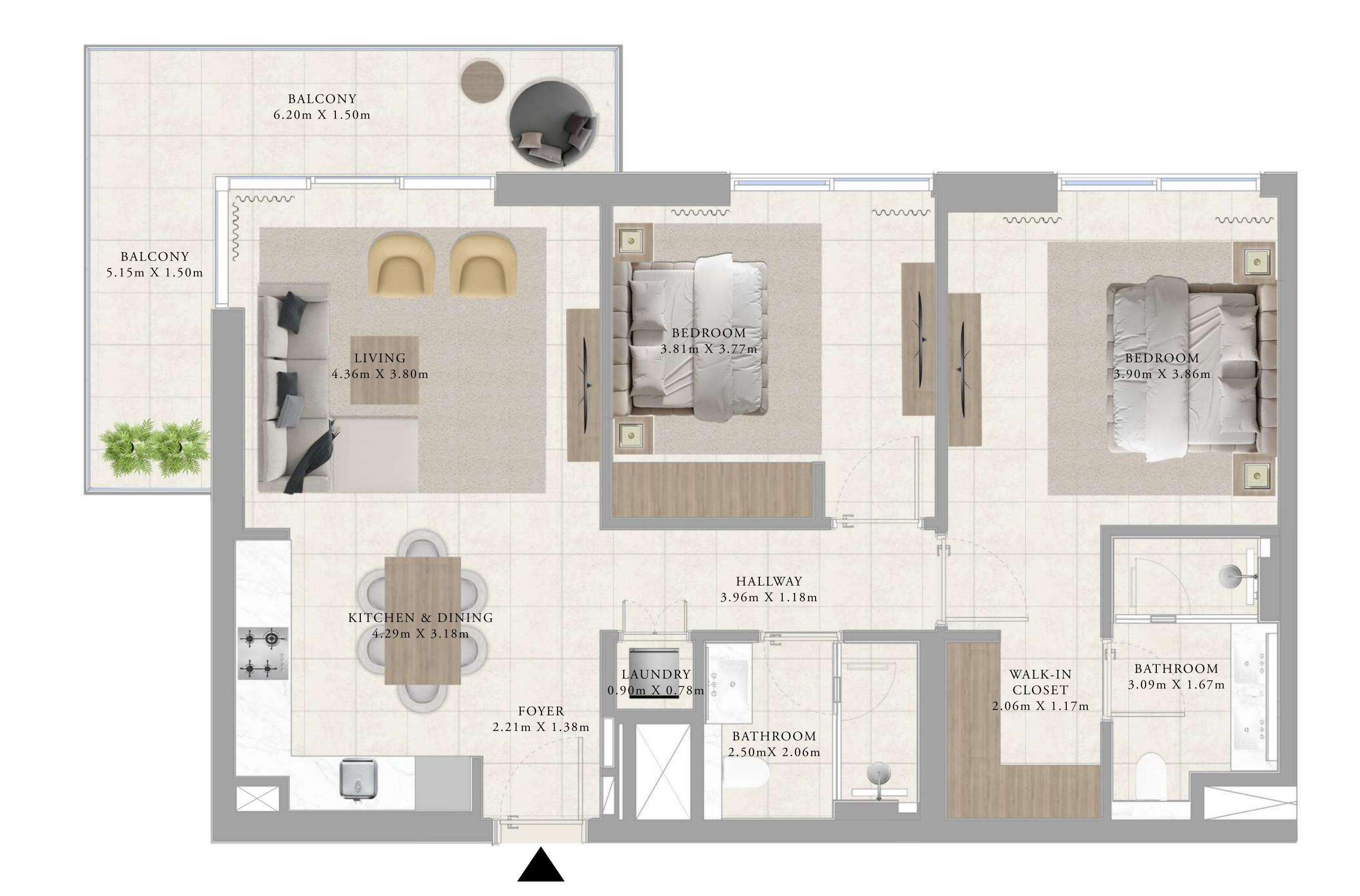
## BUILDING B 2 BEDROOM TYPE 2A

#### UNITS

B205, B305, B405, B505, B605, B705, B805, B905, B1005, B1105, B1205, B1305, B1405, B1505, B1605

SUITE AREA	1005.89 SQ.FT.	93.45 SQ.M.
BALCONY AREA	166.52 SQ.FT.	15.47 SQ.M.
TOTAL AREA	1172.41 SQ.FT.	108.92 SQ.M.

# KEY SECTION KEY PLANS ROOF 22 21 20 19 18 17 16 15 14 13 12 11 100 9 8 7 6 5 4 3 2 1 PODIUM G BASEMENT LEVEL 2 TO 16





DUBAI HILLS ESTATE


## BUILDING B 2 BEDROOM TYPE 2B

#### UNITS

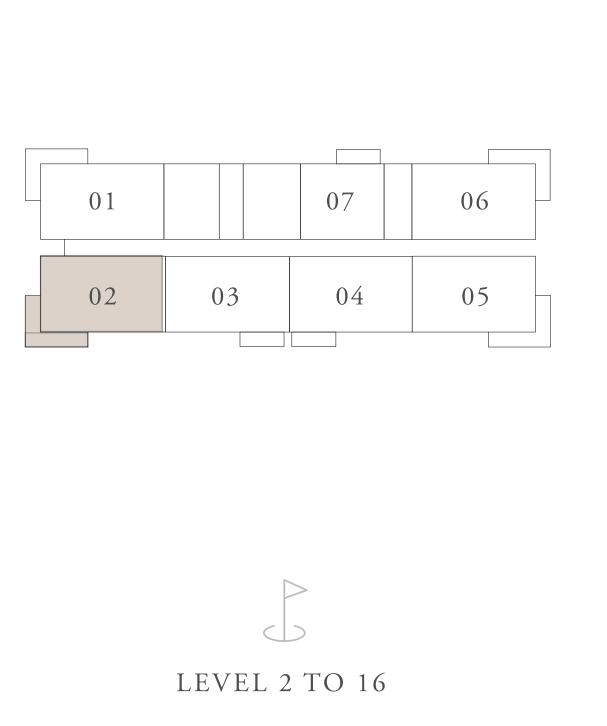
B202, B302, B402, B502, B602, B702, B802, B902, B1002, B1102, B1202, B1302, B1402, B1502, B1602

SUITE AREA	1005.03 SQ.FT.	93.37 SQ.M.
BALCONY AREA	167.06 SQ.FT.	15.52 SQ.M.
TOTAL AREA	1172.09 SQ.FT.	108.89 SQ.M.

#### KEY SECTION



#### KEY PLANS







DUBAI HILLS ESTATE

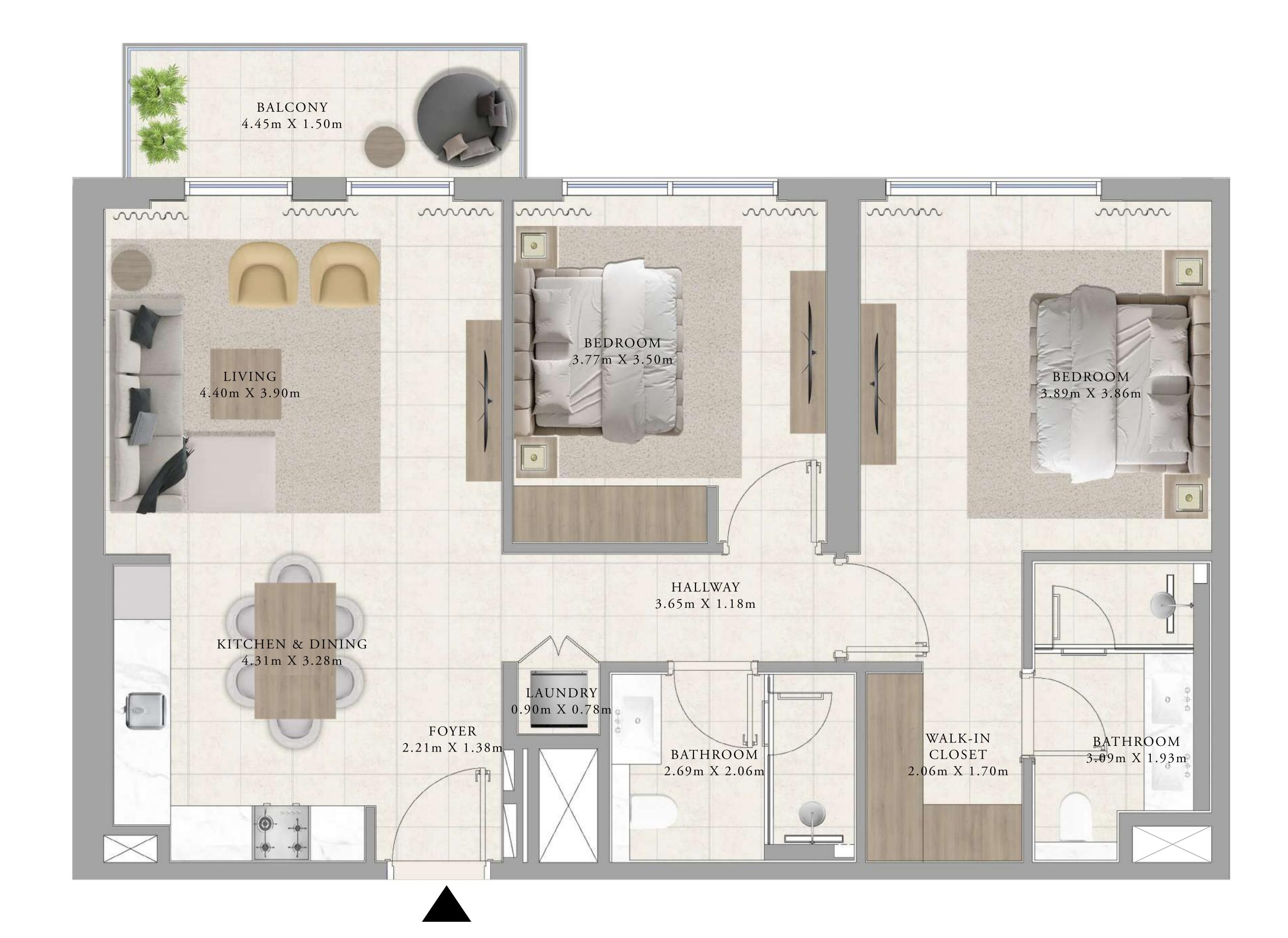
# BUILDING B 2 BEDROOM TYPE 3A

#### UNITS

B203, B303, B403, B503, B603, B703, B803, B903, B1003, B1103, B1203, B1303, B1403, B1503, B1603

SUITE AREA	1011.48 SQ.FT.	93.97 SQ.M.
BALCONY AREA	74.81 SQ.FT.	6.95 SQ.M.
TOTAL AREA	1086.29 SQ.FT.	100.92 SQ.M.

# ROOF 22 21 20 19 18 17 16 15 14 13 12 10 9 8 7 6 5 4 3 2 1 PODIUM G BASEMENT KEY PLANS KEY PLANS KEY PLANS LEVEL 2 TO 16







DUBAI HILLS ESTATE

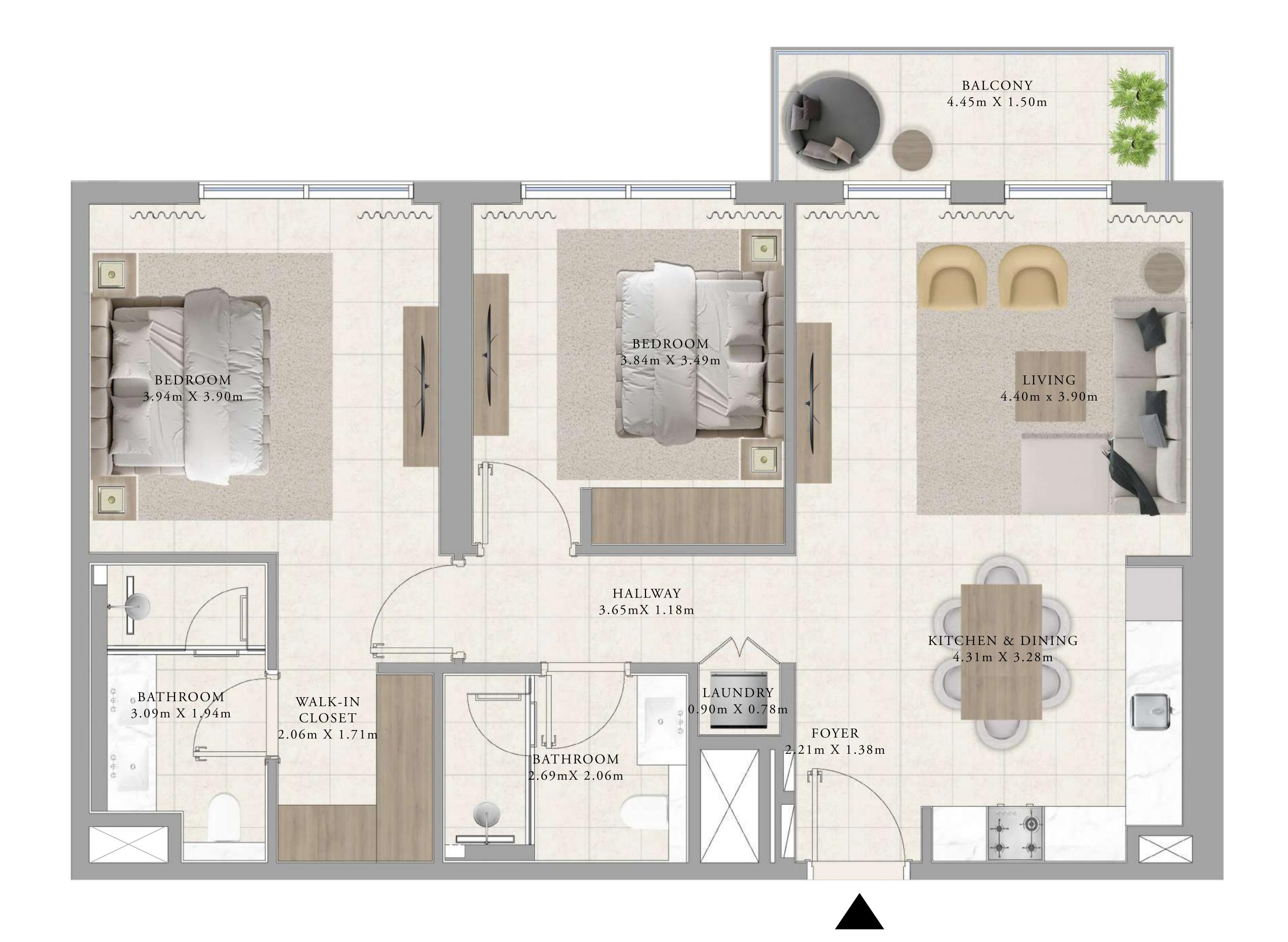
# BUILDING B 2 BEDROOM TYPE 3B

#### UNITS

B204, B304, B404, B504, B604, B704, B804, B904, B1004, B1104, B1204, B1304, B1404, B1504, B1604

SUITE AREA	1012.35 SQ.FT.	94.05 SQ.M.
BALCONY AREA	74.81 SQ.FT.	6.95 SQ.M.
TOTAL AREA	1087.16 SQ.FT.	101.00 SQ.M.

# KEY SECTION KEY PLANS ROOF 22 21 20 19 18 17 16 15 14 13 12 11 10 9 8 7 6 5 4 3 2 1 PODIUM G BASEMENT



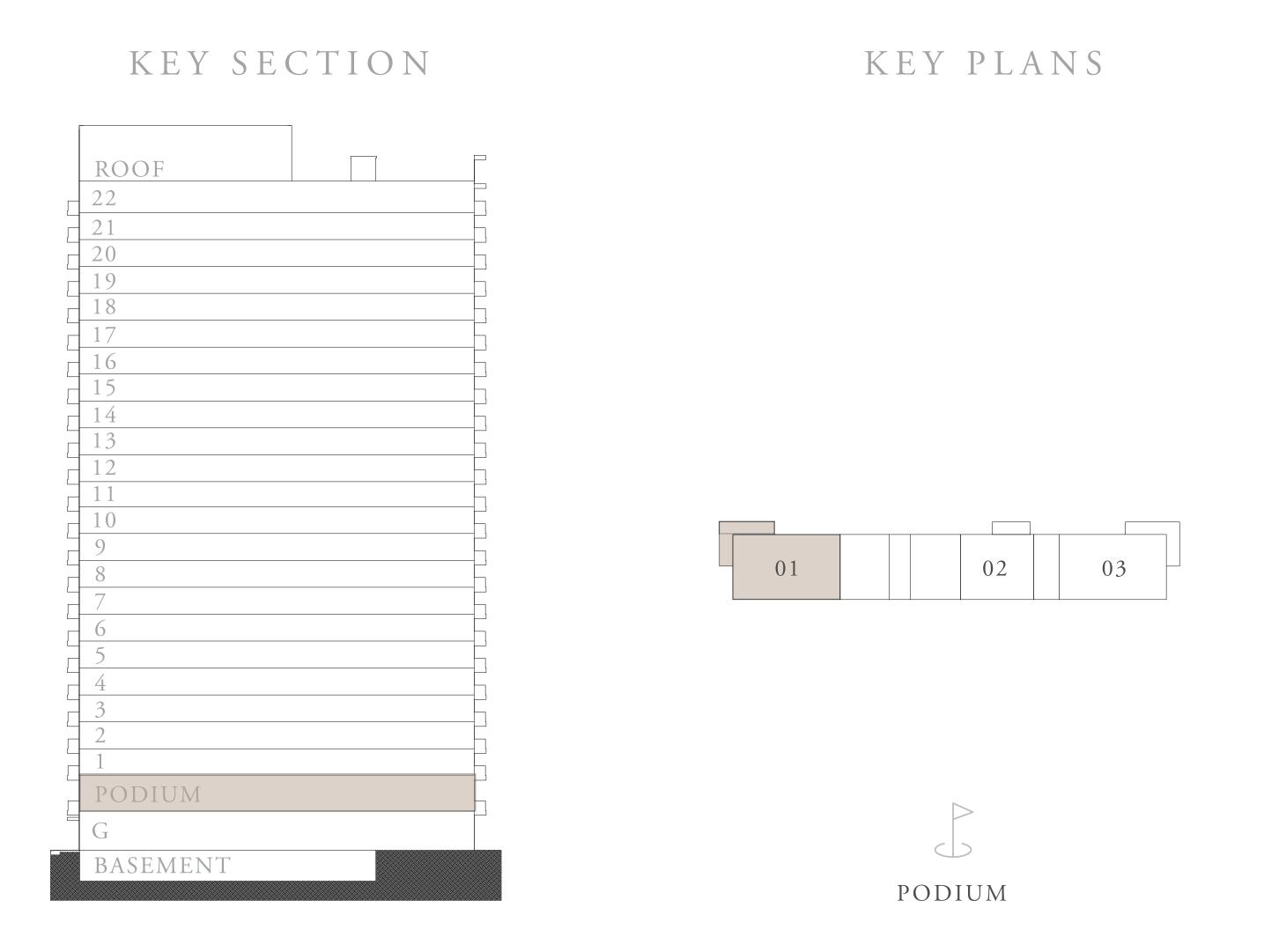


DUBAI HILLS ESTATE

## BUILDING B 2 BEDROOM TYPE 4A

UNITS BP01

SUITE AREA	1007.39 SQ.FT.	93.59 SQ.M.
BALCONY AREA	167.06 SQ.FT.	15.52 SQ.M.
TOTAL AREA	1174.45 SQ.FT.	109.11 SQ.M.







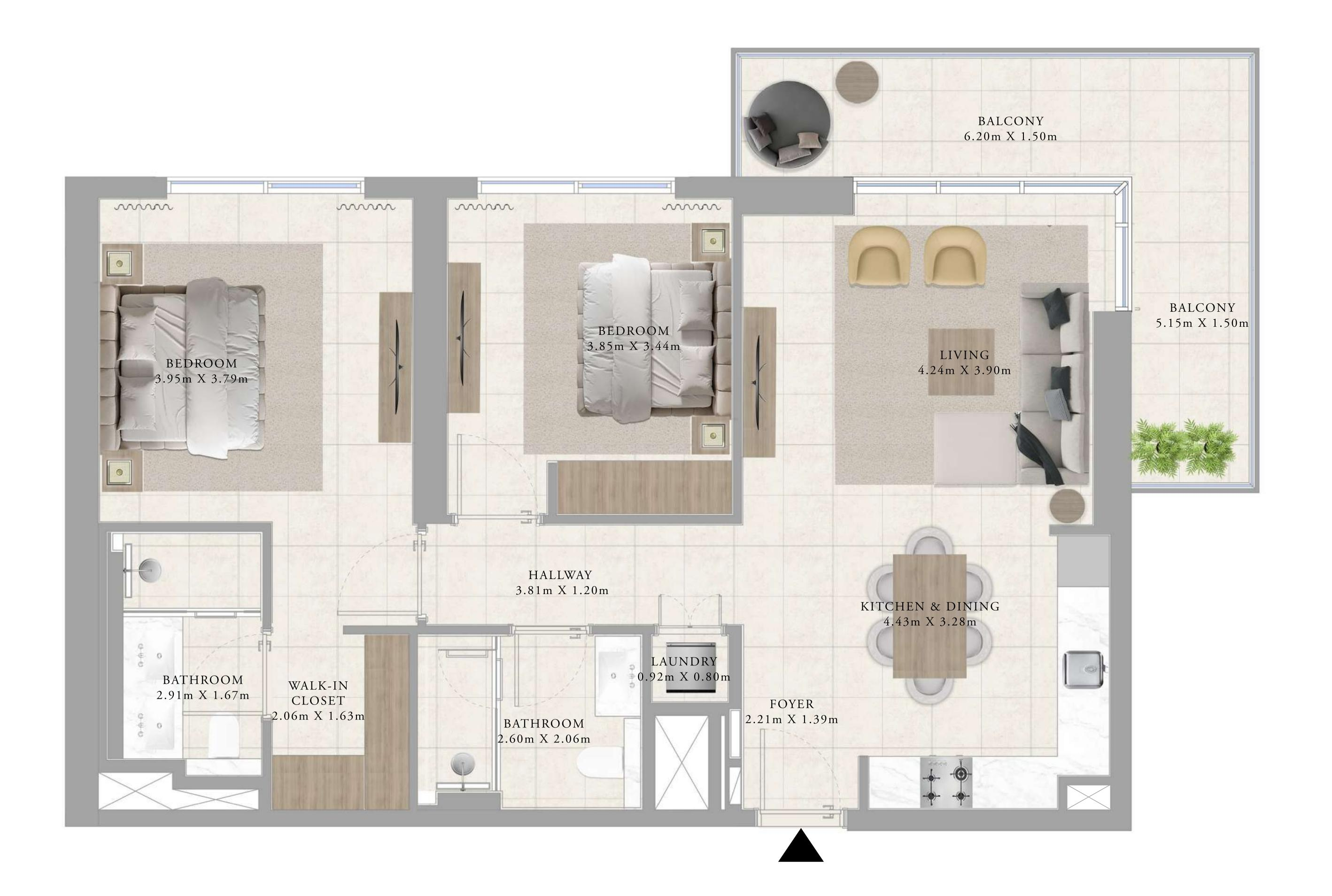
DUBAI HILLS ESTATE

## BUILDING B 2 BEDROOM TYPE 4B

UNITS BP03

SUITE AREA	1005.78 SQ.FT.	93.44 SQ.M.
BALCONY AREA	167.06 SQ.FT.	15.52 SQ.M.
TOTAL AREA	1172.84 SQ.FT.	108.96 SQ.M.

# ROOF 22 21 20 19 18 17 16 15 14 13 12 11 10 9 8 7 6 5 4 3 2 1 PODIUM G BASEMENT





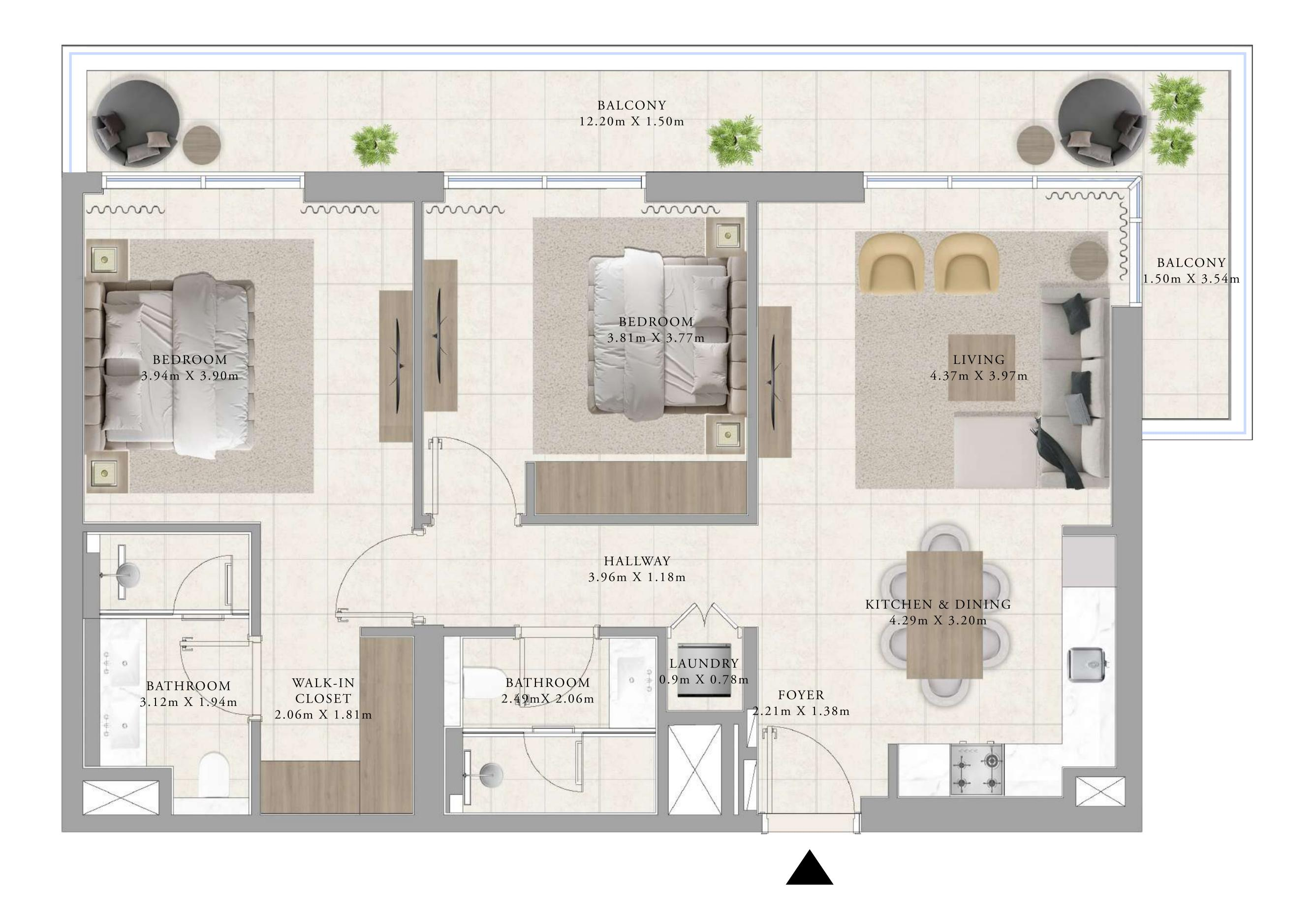
DUBAI HILLS ESTATE

# BUILDING B 2 BEDROOM TYPE 5A

UNITS B102

SUITE AREA	1009.12 SQ.FT.	93.75 SQ.M.
BALCONY AREA	299.24 SQ.FT.	27.80 SQ.M.
TOTAL AREA	1308.36 SQ.FT.	121.55 SQ.M.

# ROOF 22 21 20 19 18 17 16 15 14 13 12 11 10 9 8 8 7 6 5 4 3 2 1 PODIUM G BASEMENT KEY PLANS KEY PLANS KEY PLANS LEVEL 1





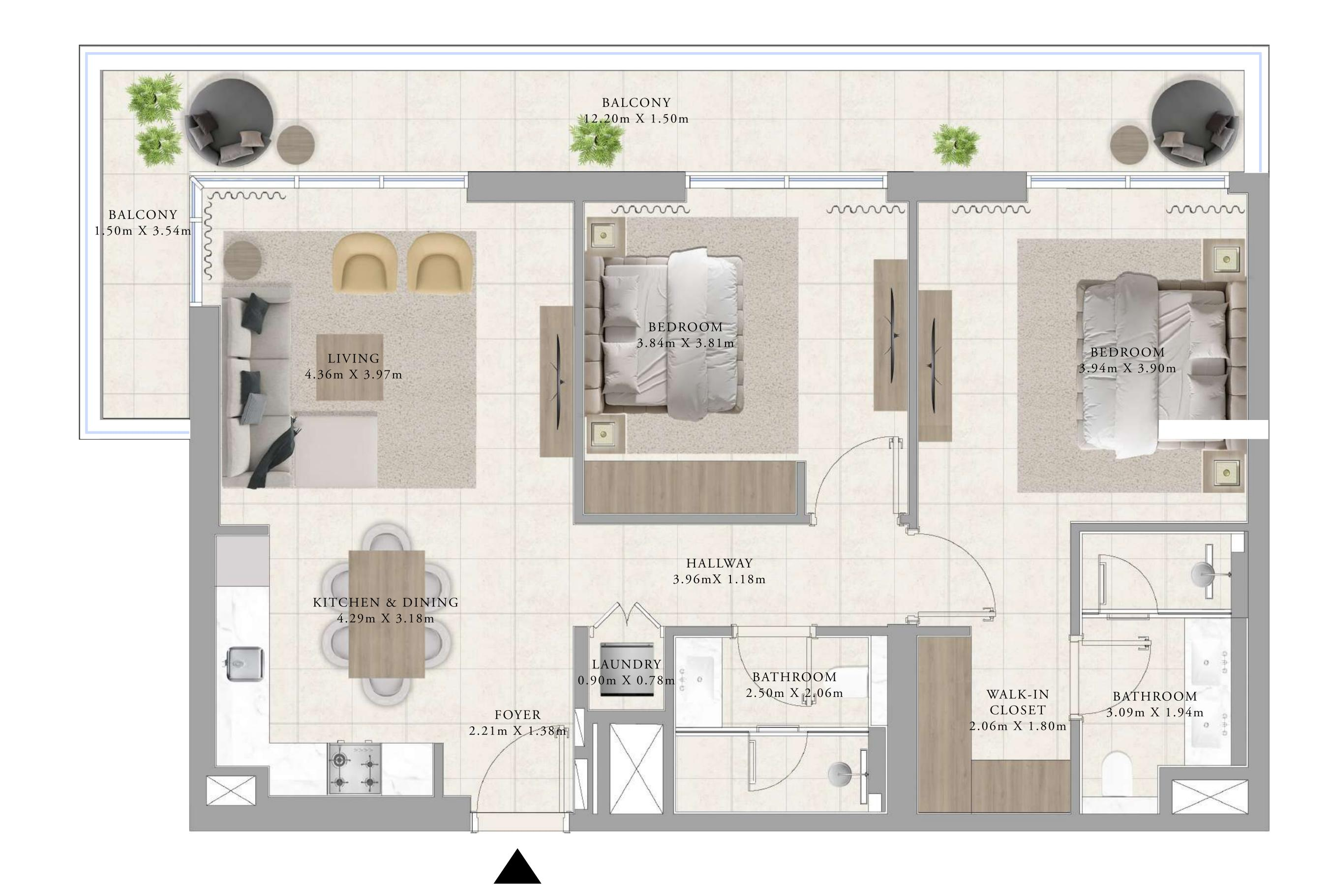
DUBAI HILLS ESTATE

# BUILDING B 2 BEDROOM TYPE 5B

UNITS B105

SUITE AREA	1006.53 SQ.FT.	93.51 SQ.M.
BALCONY AREA	298.27 SQ.FT.	27.71 SQ.M.
TOTAL AREA	1304.80 SQ.FT.	121.22 SQ.M.

# ROOF 22 21 20 19 18 17 16 15 14 13 12 11 10 9 8 7 6 5 4 3 2 1 PODIUM G BASEMENT KEY PLANS KEY PLANS KEY PLANS LEVEL 1





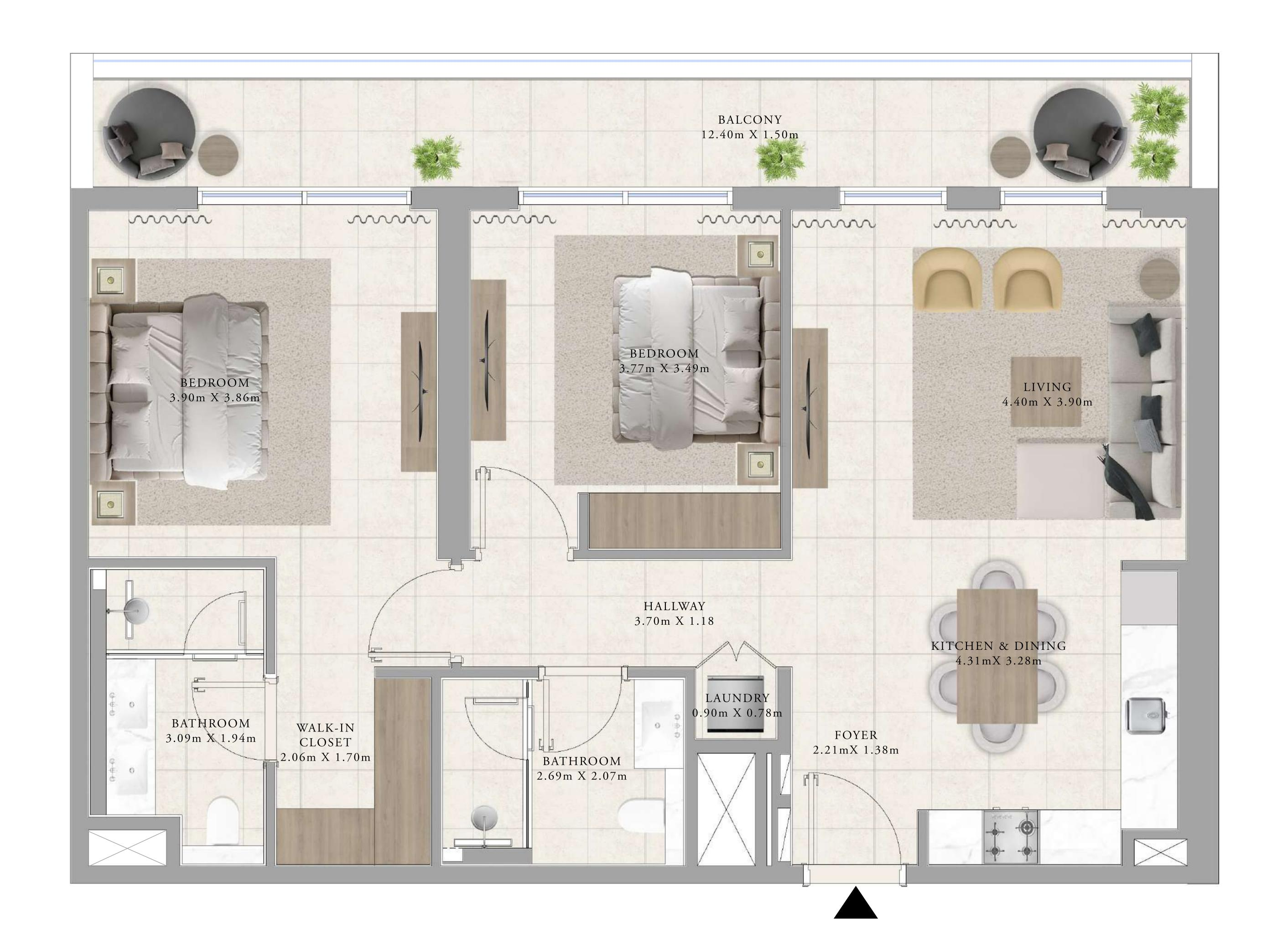
DUBAI HILLS ESTATE

# BUILDING B 2 BEDROOM TYPE 6

UNITS B104

SUITE AREA	1012.35 SQ.FT.	94.05 SQ.M.
BALCONY AREA	208.50 SQ.FT.	19.37 SQ.M.
TOTAL AREA	1220.85 SQ.FT.	113.42 SQ.M.

# ROOF 22 21 20 19 18 17 16 15 14 13 12 11 10 9 8 7 6 5 4 3 2 1 PODIUM G BASEMENT KEY PLANS KEY PLANS KEY PLANS LEVEL 1







DUBAI HILLS ESTATE

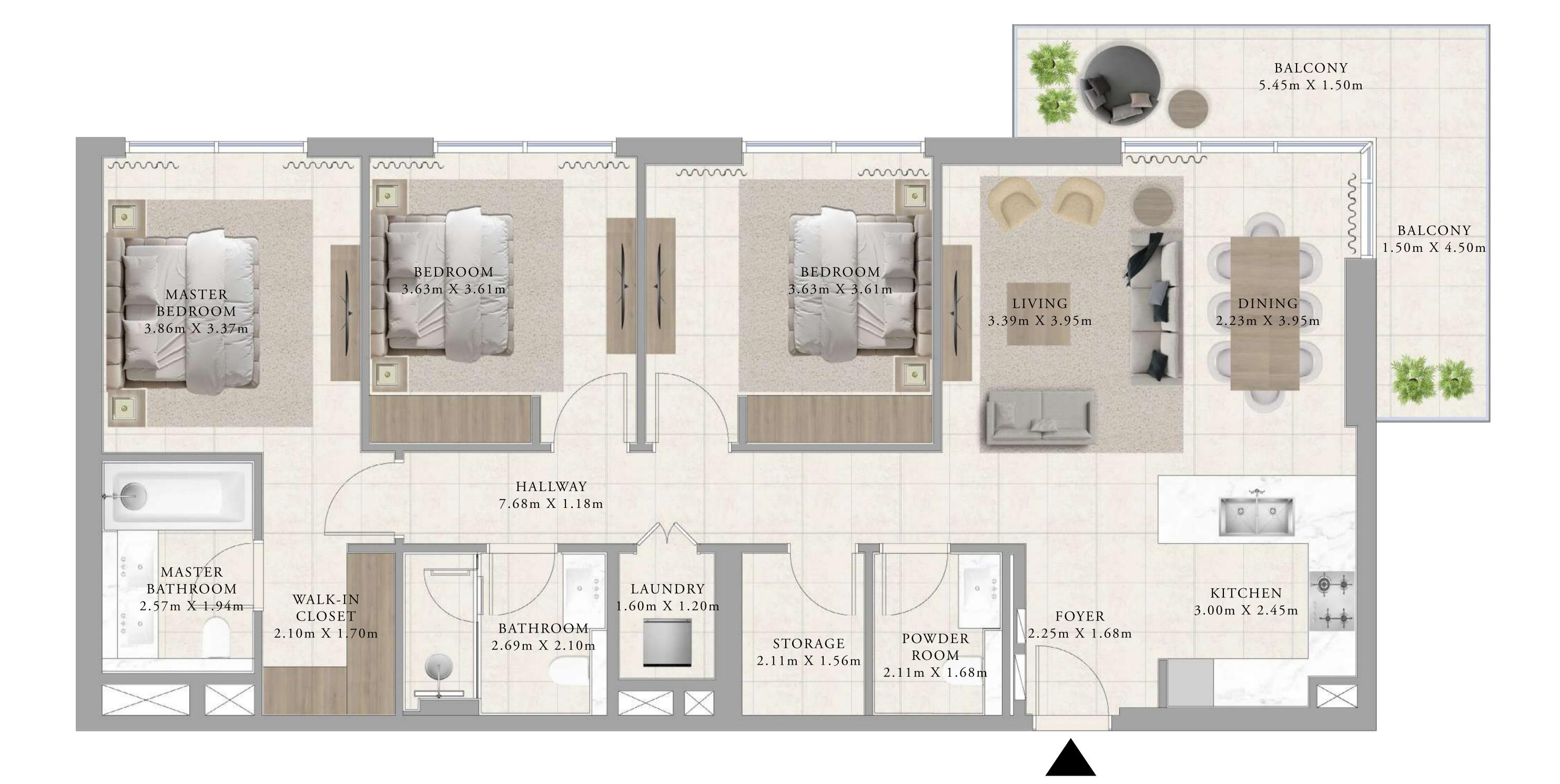
# BUILDING B 3 BEDROOM TYPE 1A

#### UNITS

B1702, B1802, B1902, B2002, B2102, B2202

SUITE AREA	1344.20 SQ.FT.	124.88 SQ.M.
BALCONY AREA	167.06 SQ.FT.	15.52 SQ.M.
TOTAL AREA	1511.26 SQ.FT.	140.40 SQ.M.

# KEY SECTION KEY PLANS ROOF 22 21 20 19 18 17 16 15 14 13 12 10 9 8 7 6 5 4 3 2 1 PODIUM G BASEMENT LEVEL 17 TO 22





DUBAI HILLS ESTATE

# BUILDING B 3 BEDROOM TYPE 1B

#### UNITS

B1704, B1804, B1904, B2004, B2104, B2204

SUITE AREA	1344.74 SQ.FT.	124.93 SQ.M.
BALCONY AREA	166.52 SQ.FT.	15.47 SQ.M.
TOTAL AREA	1511.26 SQ.FT.	140.40 SQ.M.

# ROOF 22 21 20 19 18 17 16 15 14 13 10 9 8 8 7 6 5 4 3 2 1 PODIUM G BASEMENT KEY PLANS KEY PLANS KEY PLANS KEY PLANS LEVEL 17 TO 22





DUBAI HILLS ESTATE

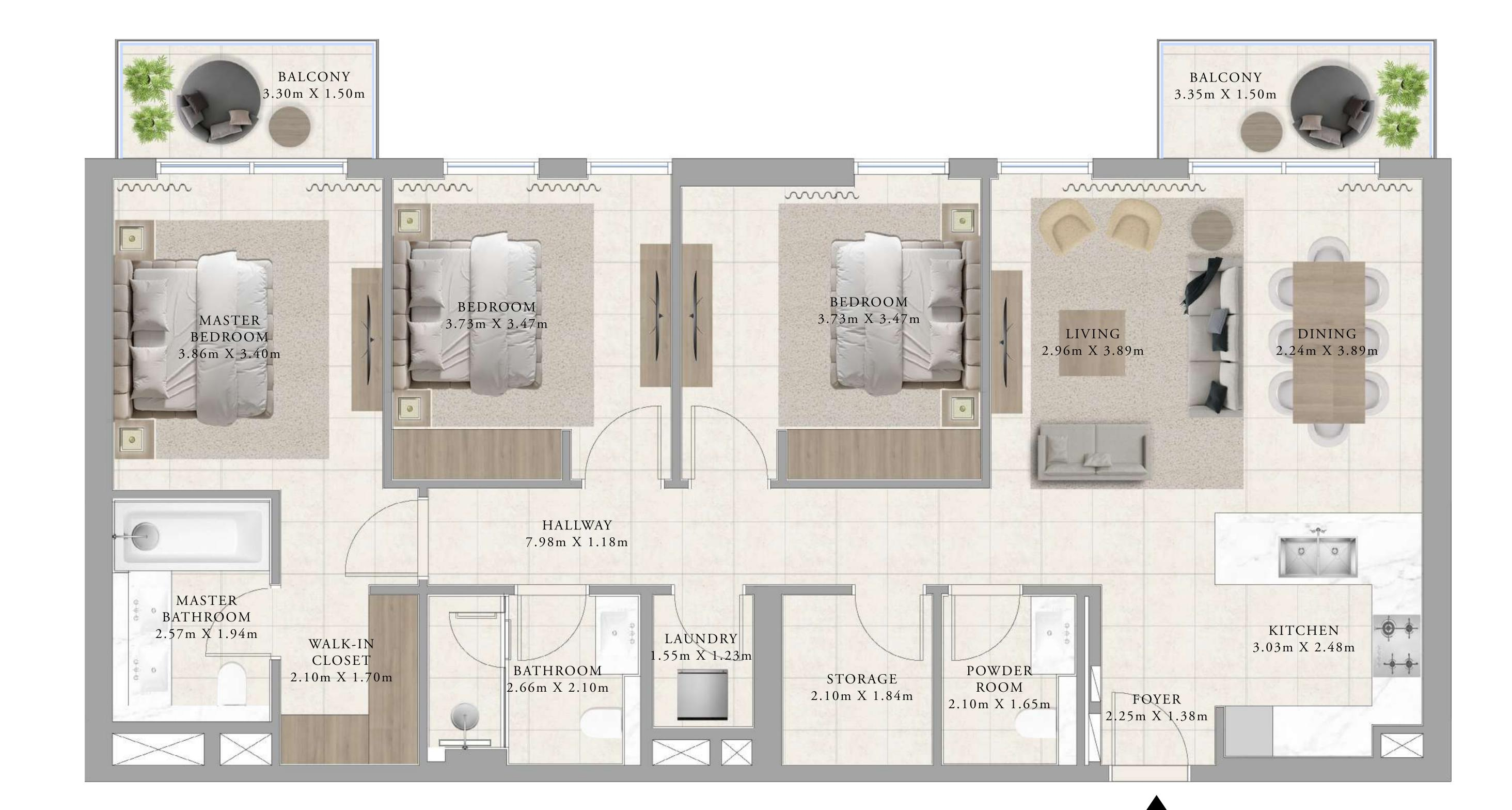
## BUILDING B 3 BEDROOM TYPE 2

UNITS

B1703, B1803, B1903, B2003, B2103, B2203

SUITE AREA	1353.45 SQ.FT.	125.74 SQ.M.
BALCONY AREA	105.16 SQ.FT.	9.77 SQ.M.
TOTAL AREA	1458.61 SQ.FT.	135.51 SQ.M.

# ROOF 22 21 20 19 18 17 16 15 14 13 12 11 10 9 8 8 7 6 5 4 3 2 1 PODIUM G BASEMENT KEY PLANS KEY PLANS KEY PLANS LEVEL 17 TO 22





DUBAI HILLS ESTATE

## BUILDING C 2 BEDROOM TYPE 1

UNITS CG02

SUITE AREA	1030.11 SQ.FT.	95.70 SQ.M.
BALCONY AREA	282.45 SQ.FT.	26.24 SQ.M.
TOTAL AREA	1312.56 SQ.FT.	121.94 SQ.M.

KEY SECTION

KEY PLAN

05 04 03 02

PODIUM

GROUNDFLOOR





DUBAI HILLS ESTATE

## BUILDING C 2 BEDROOM TYPE 2

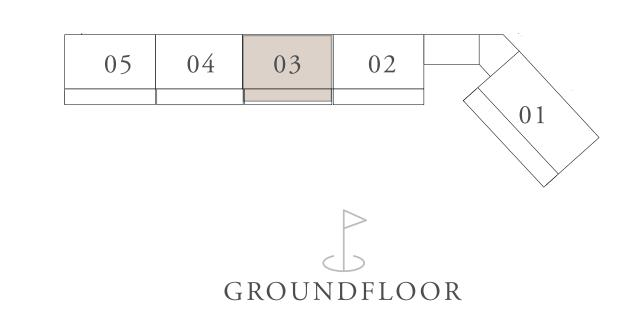
UNITS CG03

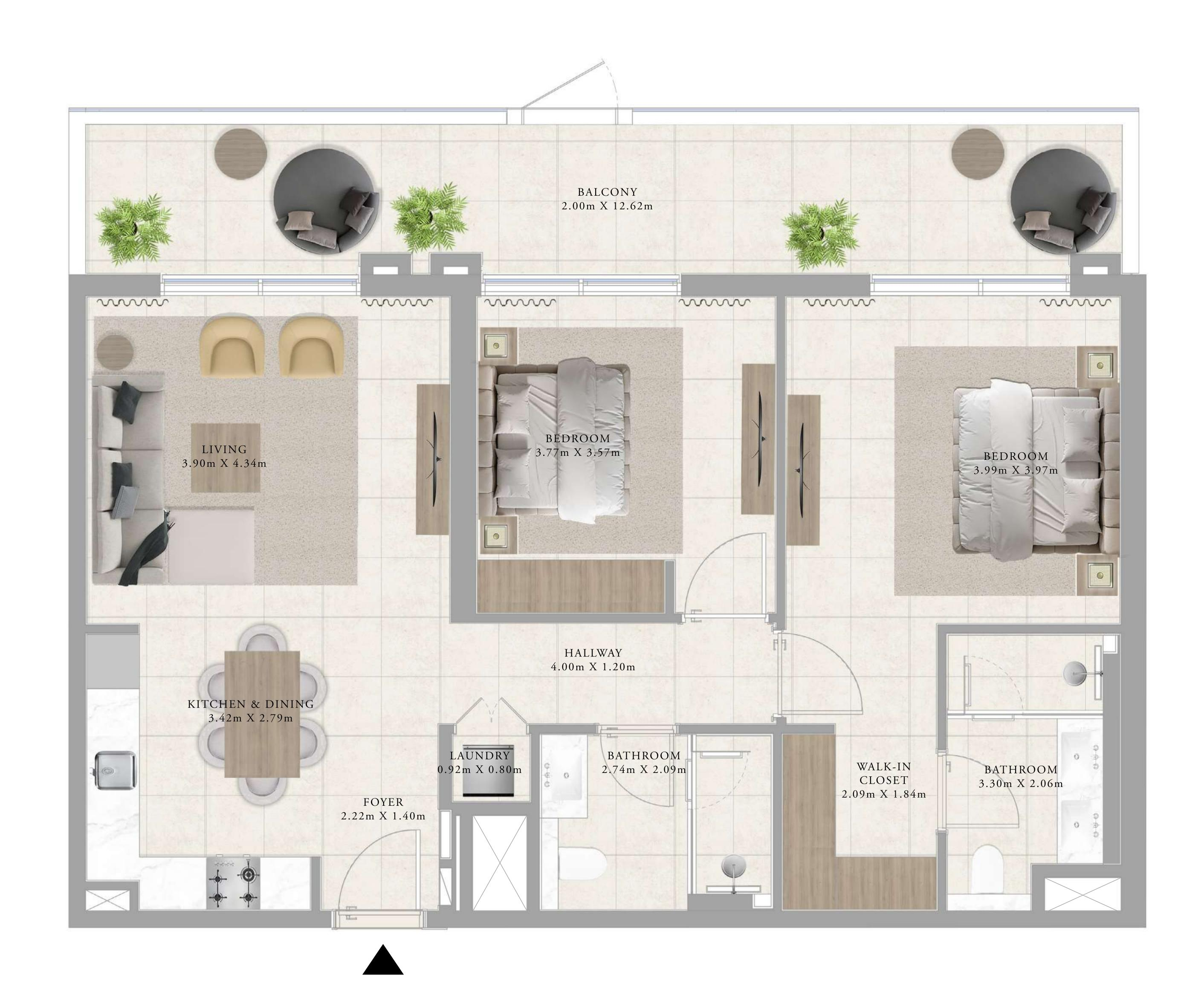
SUITE AREA	1017.13 SQ.FT.	94.51 SQ.M.
BALCONY AREA	276.31 SQ.FT.	25.67 SQ.M.
TOTAL AREA	1293.44 SQ.FT.	120.18 SQ.M.

KEY SECTION

KEY PLAN









DUBAI HILLS ESTATE

# BUILDING C 2 BEDROOM TYPE 3

UNITS CG04

SUITE AREA	1000.83 SQ.FT.	92.98 SQ.M.
BALCONY AREA	273.30 SQ.FT.	25.39 SQ.M.
TOTAL AREA	1274.13 SQ.FT.	118.37 SQ.M.

GROUNDFLOOR

KEY SECTION

KEY PLAN

05 04 03 02

PODIUM

G





DUBAI HILLS ESTATE

## BUILDING C 2 BEDROOM TYPE 4

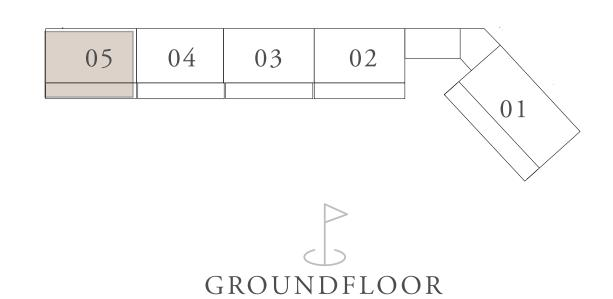
UNITS CG05

SUITE AREA	1002.23 SQ.FT.	93.11 SQ.M.
BALCONY AREA	282.77 SQ.FT.	26.27 SQ.M.
TOTAL AREA	1285.00 SQ.FT.	119.38 SQ.M.

KEY SECTION

KEY PLAN









DUBAI HILLS ESTATE

# BUILDING C 2 BEDROOM TYPE 5

UNITS CP02

SUITE AREA	1030.21 SQ.FT.	95.71 SQ.M.
BALCONY AREA	72.01 SQ.FT.	6.69 SQ.M.
TOTAL AREA	1102.22 SQ.FT.	102.40 SQ.M.

KEY SECTION

KEY PLAN

05 04 03 02

PODIUM

G

PODIUM





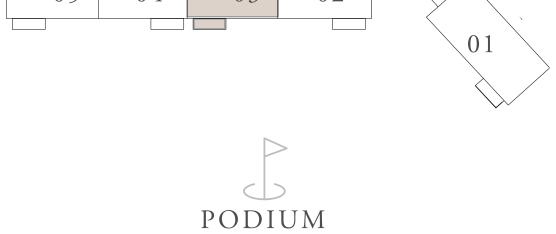
DUBAI HILLS ESTATE

# BUILDING C 2 BEDROOM TYPE 6

UNITS CP03

SUITE AREA	1017.84 SQ.FT.	94.56 SQ.M.
BALCONY AREA	71.90 SQ.FT.	6.68 SQ.M.
TOTAL AREA	1089.74 SQ.FT.	101.24 SQ.M.

KEY SECTION KEY PLAN









DUBAI HILLS ESTATE

# BUILDING C 2 BEDROOM TYPE 7

UNITS CP04

SUITE AREA	1000.94 SQ.FT.	92.99 SQ.M.
BALCONY AREA	71.90 SQ.FT.	6.68 SQ.M.
TOTAL AREA	1072.84 SQ.FT.	99.67 SQ.M.

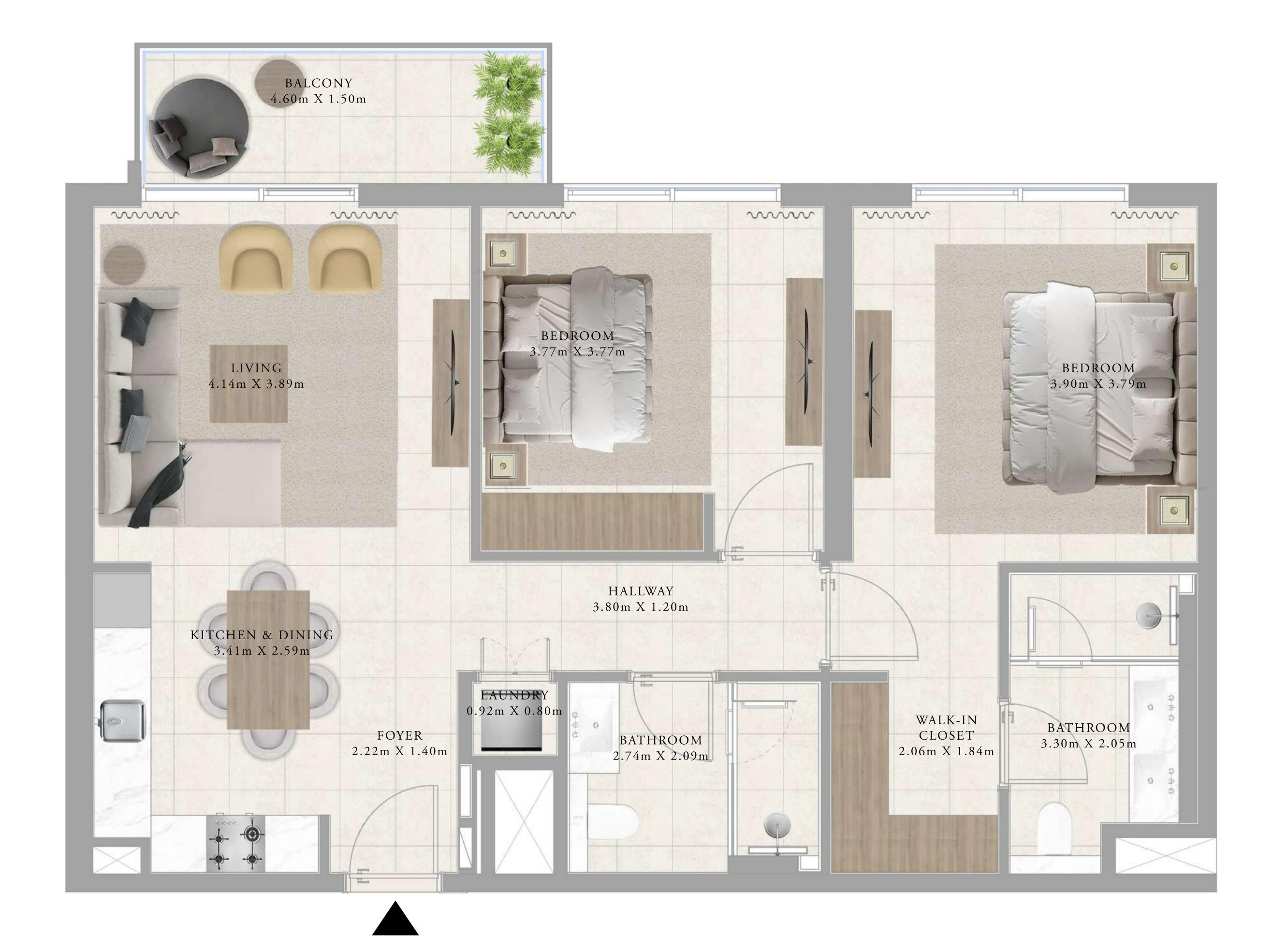
KEY SECTION

KEY PLAN

05 04 03 02

PODIUM

PODIUM





DUBAI HILLS ESTATE

# BUILDING C 2 BEDROOM TYPE 8

UNITS CP05

SUITE AREA	1002.55 SQ.FT.	93.14 SQ.M.
BALCONY AREA	72.01 SQ.FT.	6.69 SQ.M.
TOTAL AREA	1074.56 SQ.FT.	99.83 SQ.M.

KEY SECTION

KEY PLAN

05 04 03 02

PODIUM

PODIUM





DUBAI HILLS ESTATE

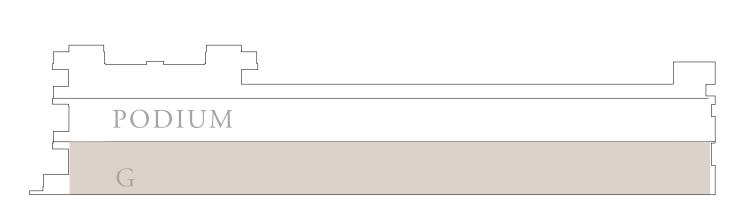
# BUILDING C 3 BEDROOM TYPE 1

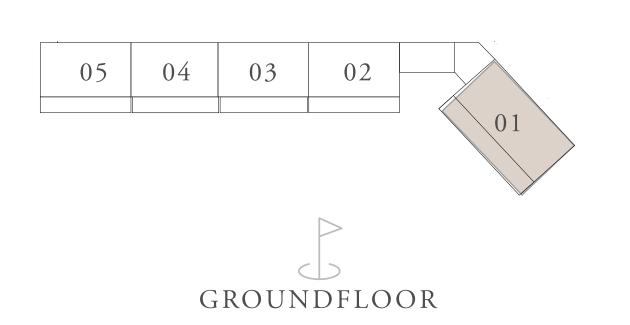
CG01

SUITE AREA	1340.11 SQ.FT.	124.50 SQ.M.
BALCONY AREA	456.61 SQ.FT.	42.42 SQ.M.
TOTAL AREA	1796.72 SQ.FT.	166.92 SQ.M.

KEY SECTION

KEY PLAN









DUBAI HILLS ESTATE

# BUILDING C 3 BEDROOM TYPE 2

UNITS CP01

SUITE AREA	1338.71 SQ.FT.	124.37 SQ.M.
BALCONY AREA	67.38 SQ.FT.	6.26 SQ.M.
TOTAL AREA	1406.09 SQ.FT.	130.63 SQ.M.

KEY SECTION KEY PLAN

